



What do you see when you look at a backyard, front porch, or driveway?

### At Unilock, we see possibilities.

Possibilities to build works of art and personal playgrounds. Possibilities to bring families together for a birthday barbecue or a wedding reception. Possibilities to transform your imagination into remarkable outdoor spaces, and build connections stronger than the concrete underfoot.

And we don't let possibilities go to waste. Built on more than 50 years of innovation and sustainability, we provide customers the tools to transform dreams into reality. We connect you with proven contractors and supply an endless canvas of materials, but the final product is always uniquely yours. And when your project is complete, you don't just have something beautiful, you've changed the way you see the world.

So, where can you see possibilities, and how can we help you build them?



### TABLE OF

### Contents



### **DREAM**

6 Start Dreaming

**40** Before & After

42 Best in Show Winner

44 Commercial Projects

### **PRODUCTS**

**48** Discover your Style

**56** Unilock Technologies

**62** Collections

**88** Natural Stone

**92** Elegance Products

104 Pavers & Slabs

170 Retaining Walls

**196** Coping, Steps & Treads

### **LEARN & PLAN**

**207** Finding the Right Contractor

209 Unilock Resources

211 Outdoor Idea Center

213 Build Basics

215 Quality Commitment



# Dream

## Begin with a dream of what's possible

Imagine an outdoor space where the inspired use of patterns, textures and shapes not only creates design-envy, but elevates your world in the most beautifully functional way.




Pavers: Soreno™ (Dark Charcoal) with Mattoni™ (Granite Fusion) paver rugs and accents


**Vertical Features:** U-Cara° Smooth (Granite Fusion)












This sleek lakeside patio features an L-shaped kitchen and cozy fire table, creating the perfect gathering place for family and friends while enjoying stunning views.






Slabs laid in a stacked bond pattern add to the long, clean lines of this contemporary pool area. Nearby steps lead to a natural-canopied setting for alfresco dining.

Pavers: Umbriano® (French Grey)

Walls and Steps: U-Cara® Umbriano with Umbriano coping (Winter Marvel)







**Pavers:** Town Hall\* (Basalt) with Ledgestone™ (Grey) coping

**Retaining Wall:** SienaStone™ Smooth™ (Granite)










This home's inviting front entryway is the perfect space to linger for hours, with dark-toned Town Hall pavers adding contrast that makes surrounding greenery pop.







Clean, granite-like pavers make this ultra-modern pool deck comfortable and cool underfoot on hot, sunny days. Adding to the ambiance of this summer escape is a soothing water feature.





**Pavers:** Umbriano\* with Umbriano coping (Grenada White)

Water Feature and wall: U-Cara\* Umbriano with Umbriano coping (Grenada White)



Scan here for project video

This ultra-modern patio beckons moonlit conversations around the rectangular fire feature, set against the stunning backdrop of breathtaking lakeside views.







Pavers: Arcana" (Modena)
with Vivanto accents

Walls: U-Cara\* Umbriano\*
Finish (Winter Marvel)
with Series" (Black Granite)


with Series" (Black Granite) accent and Universal Coping (Dark Charcoal and Light Grey)





This expansive entertaining space offers an outdoor eating area and fire pit lounge, visually defined by a herringbone paver carpet.






Pavers: Umbriano° (Winter Marvel) with Copthorne° (Basalt) accent

### Vertical Features: Rivercrest™ Wall (Coastal

Slate) with Copthorne® (Basalt) accent and Ledgestone™ coping (Grey)







Urban slabs and U-Cara subway panels create a forward-thinking backyard, enhanced by biophilic design elements that add vibrant pops of color.





Pavers: Urban™ (Indiana Buff) and Copthorne® (Burnt Clay)

**Vertical Features:** U-Cara® Subway (Indiana Buff) with Urban coping (Indiana Buff)







A sleek, Copthorne paver rug helps define the seating area in this charming backyard.






Pavers: Beacon Hill Smooth (Granite Fusion) with Beacon Hill Smooth (Dark Charcoal) accents and Copthorne\* (Basalt) paver rug and border

Water Feature: Lineo™ Dimensional Stone (Granite) with Natural Stone coping (Stone Cliff Grey)





Experience modern luxury with Beacon Hill slabs arranged in a running bond pattern in this backyard retreat that beckons you to relax and enjoy every moment.







Pavers: Beacon Hill™ Smooth (Opal Blend) with Copthorne® (Basalt) accents

**Steps:** Lineo<sup>™</sup> Dimensional Stone (Graphite) with Umbriano<sup>®</sup> (Winter Marvel) coping










**Pavers:** Urban™ (Indiana Buff) with Copthorne® (Basalt) paver rug

**Garden Walls and Steps:** U-Cara<sup>®</sup> Smooth (Indiana Buff) with Urban (Indiana Buff) Coping and step treads







This urban oasis features an elegant pool deck with paver slabs that stay cool and comfortable, and an adjacent seating area offset by a distinctive herringbone paver rug.



This contemporary patio blends rustic elements with a large Brussels Dimensional Stone TV wall, serving as a striking centerpiece for alfresco viewing.






Pavers: Bristol Valley® (Fossil) with Copthorne® (Basalt) accents

### Vertical Features:

Brussels Dimensional Stone (Sierra) with Ledgestone™ (Buff) coping and pillar caps









Pavers: Arcana<sup>™</sup> (Modena) with Mattoni<sup>™</sup> (Dark Charcoal) accent rug

Fire Feature, Garden Walls and Grill Island: U-Cara® Smooth (Dark Charcoal) with Beacon Hill™ Coping (Opal Blend)







This polished and sophisticated modern farmhouse features a spectacular see-through fire feature with built-in TV as a centerpiece.



Pavers: Umbriano° (Winter Marvel) with Holland Premier™ (Dark Charcoal) and Copthorne° (Basalt) accents

Retaining Wall and Steps: SienaStone™ Smooth (Granite Blend)








Clean, opposing angled lines in this poolside patio create the effect of a chevron, unifying upper and lower decks.

**Pavers:** Umbriano° (Winter Marvel and Midnight Sky) with Umbriano° (Midnight Sky) coping


**Retaining Wall and Steps:** U-Cara\* Umbriano (Midnight Sky) with Umbriano (Midnight Sky) coping









Black and white square slabs form a striking checkerboard pattern on the upper patio, leading to a spacious pool deck ideal for relaxation.






Intricately patterned Hex pavers with Umbriano° finish create a visually striking contrast with the sleek Beacon Hill™ pavers.







Beacon Hill pavers and Pisa Smooth wall work together to create a soft, muted feeling that transforms this backyard patio into a spacious retreat.






Pavers: Beacon Hill™Smooth (Granite Fusion) and Beacon Hill Smooth (Dark Charcoal) accents

**Vertical Features:** Pisa<sup>™</sup> Smooth (Granite XL unit) with Pisa Smooth (Granite) coping and Natural Stone (Black River) pillar caps

# Transforming Hardscapes



"Our contractor's mock-up helped us visualize the backyard, but the final result still exceeded our expectations!"

BEFORE

John & Kiki

### Lake home backyard goes from drab to fabulous

The walls of windows in this two-level home invited the sun to stream in and offered sweeping views of beautiful Lake Mendota in Wisconsin. But the original backyard was uninspiring, with a small, brown-toned brick patio and underutilized space that did little to enhance this incredible setting.

New owners, John and Kiki had a different vision for their all-season family retreat. They wanted to make full use of their backyard by creating a contemporary, functional living space designed to maximize enjoyment of their spectacular lakeside vista. What they got, exceeded their expectations.

### Before and After



A grand, art-deco-style staircase was constructed with Unilock steps providing easy access to the beckoning waters below.





Today, an expansive Unilock Arcana™ patio encompasses a dining area, plenty of relaxed seating, and a fire bowl lounge, creatively highlighted with a contrasting tone of hexagonal Umbriano® pavers in French Grey. The existing retaining wall was replaced with a Unilock wall featuring stepped garden boxes filled with lush greenery, for a natural, cozy ambiance.

Given the home's proximity to the lake, pavers were laid on a permeable base with larger joint spacing filled with permeable resin sand to assist with water management in the event of flooding. This proved a wise move, as some flooding has occurred since the build with the paver project holding steadfast.

In place of the old, sloped flagstone pathway, a grand, art-deco-style staircase was constructed with Unilock steps providing easy access to the beckoning waters below.





### D&B Landscaping Services Inc., in collaboration with Aniascape LLC

## **Best in Show Winner**



The homeowners envisioned a sprawling, Miami resort-inspired backyard patio.

The owners of this modern home envisioned a sprawling, Miami resort-inspired backyard patio. To bring this vision to life, they collaborated with Manuel Hernandez of D&B Landscaping and Ania Rossi of Aniascape LLC, who used Unilock® Uvision® 3D Landscape Creator to craft the initial design plan.

Given the narrower lot, Ania and Manny chose Beacon Hill™ Smooth XL slabs in Fossil, to create an expansive, upscale look and feel. Beacon Hill XL in a stacked bond pattern forms a clean, minimalist foundation for the patio, while smaller units used for the step risers provide a cohesive light tone



throughout. The risers are crowned with Unilock coping, adding visual contrast to the lighter hues, while complementing the home's darker roof and window accents.

The upper patio features an outdoor kitchen built with U-Cara® Smooth in Granite Fusion, bar seating, and a dining nook perfect for alfresco meals. A nearby lounge area faces a built-in TV wall, seamlessly blending indoor and outdoor spaces.

Near the pool's edge, two fire tables with matching U-Cara Smooth panels and a row of beach loungers complete the serene setting.

Each product chosen was manufactured with EnduraColor™ technology for long-lasting color and durability, helping to transform this breathtaking patio into a space for cherished memories filled with laughter and love.



"The XL size
of Beacon Hill
provided the right
aesthetic look
to create a nice
expansive patio
space for the
homeowner"

Ania Rossi


ANIASCAPE LLC




Scan here for

# From Backyard Escapes To Landmark Spaces


Architects and engineers have used Unilock products to shape iconic public spaces across North America for decades. Now, bring that same trusted quality home and create your own space that's designed to impress, and built to last.






**Distillery District, Toronto, ON** Designer: The Planning Partnership

Frederik Meijer Gardens & Sculpture Park, Grand Rapids, MI Designer: Todd Williams Billie Tsien & Progressive AE






**57 Alexander Yonkers Roof Deck, Yonkers, NY** Designer: Perkins Eastman



# Products

# Capture the eye with exclusive products

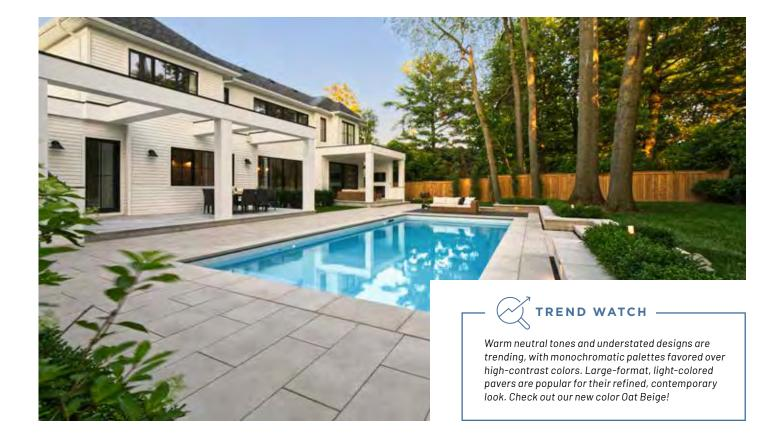
From weathered cobblestone to contemporary linear, our product selection reaches beyond the horizontal to include garden walls, pillars, steps, fire tables and fountains. Rock the look that is unmistakably you, and undeniably Unilock!



Select your Color

Begin by identifying the colors that resonate with you. Consider the mood you want to create, while still complimenting the exterior of your house. Calming blues, vibrant reds or earthy neutrals.





# Choose your **Shape**









### What will you create?

Let your imagination run wild in the playground of Unilock paving products! From traditional squares, to modern planks, geometrics and timeworn historic shapes, the choices are many. Consider combining multiple shapes to give your project added depth.







There's a growing trend of mixing materials to soften hard surfaces, such as combining artificial turf between pavers.



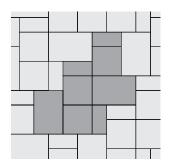
CONTEMPORARY

ULTRA-MODERN HISTORIC Whether you're designing a quaint backyard refuge or an ultra-modern driveway, we have a variety of paving products that'll turn your outdoor space into a little slice of heaven. TREND WATCH Turning functional spaces like driveways and walkways into style statements is on trend.


# Pick your Pattern

From herringbone to basket weave, the right angle can make all the difference! A Unilock Authorized Contractor can recommend the best laying patterns based on the products you choose.


#### **RANDOM**




### LINEAR



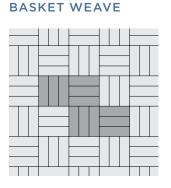
DESIGNER



STACKED



HERRINGBONE









### THINK OUTSIDE THE BOX

A change in laying pattern can help define distinct "rooms" that will make your outdoor space feel larger.

Visit Unilock.com for laying patterns.

# Find your **Finish**



Layering different finishes for a mixed-material look helps add visual interest and make your project feel more polished.



### **Unilock Finishes**

When considering the finish, think about the look you are trying to achieve as well as practical performance. From traditional smooth and flagstone, to enhanced surfaces, modern granite looks and timeworn patina, Unilock offers it all.

#### **SMOOTH FINISH**



Sometimes, simple is best.
A smooth surface suits
contemporary styles and is
available in a wide variety of
shapes for paving and verticals.

#### **FLAGSTONE FINISH**



Popular for centuries, a flagstone finish never fails to add warmth to outdoor spaces.

#### **ANTIQUED FINISH**



A variety of methods are used to achieve this distressed finish, but in every case, it lends a relaxed, rustic vibe.

#### **TIMEWORN**



Our exclusive Elegance line offers the look of centuries-old cobblestone, brick, and natural stone with unsurpassed product durability.

#### **BRUSHED FINISH**



Only Unilock offers II Campo\*, a unique surface enhanced with graphically interesting etched lines. This finish has long been a favorite of commercial designers.

### **UMBRIANO**



Umbriano is an exclusive finish only available from Unilock with color and granite particles that are randomly dispersed to achieve a unique mottled surface that is reminiscent of granite.

### **EXPOSED GRANITE**



Granite, Quartz and Marble particles are embedded in the product's surface and then revealed using additional processing methods.

### **ENHANCED SURFACE**



The surface of these products is enhanced using a special process to reveal a variety of distinctive colors and textures.

# Get Creative





Let your creativity shine! Unilock border and banding options can enhance your distinctive designs and add touches of elegance to your project.

### **JOINT MATERIAL**





Joint material plays an important role between pavers by keeping out weeds and other debris. However, the color you choose can also dramatically impact the look of your project. Your contractor can help you decide what will work best.



Experiment with bold shapes and striking patterns. Design a driveway with vibrant color contrasts, or add dimension to vertical features with textures that truly stand out.







Break the mold and bring your space to life by pairing dark field pavers with light accent pavers for added drama.

### Don't settle for less

The majority of your project's cost lies beneath the surface, in labor and base materials, so don't be tempted to compromise on the product you choose for its surface. Invest in a look you really love, with high quality Unilock products and technologies, so you'll be able to fully enjoy your project for years to come.

### Small upgrade - Big difference

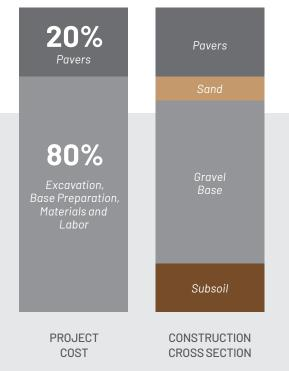




- Reduced dirt absorption
- Enhanced surface color
- ✓ More resistant to wear
- ✓ Stains less likely to develop







### **Color that Lasts**

Traditional pavers can appear to fade over time as the surface wears to reveal large, lighter colored structural aggregates.

### **EnduraColor products are different.**

A two-step manufacturing process uses concentrated color and wear-resistant materials to produce a refined, color-dense surface that lasts.





In 2021, Unilock announced its commitment to becoming a carbon neutral company.



## Paving a greener way



### How can you make your project more sustainable?

#### **Make it Permeable**

Permeable pavers allow rainwater to flow through the pavement surface and back into the subsoil below, filtering out contaminants that could otherwise flow into stormwater drains and pollute local waterways.

#### **Shop Locally**

Choosing products that are manufactured at a Unilock facility close to your home reduces carbon emissions associated with transportation.

### **Think Lighter**

Products that are lighter in color, have a higher solar reflectance. When you choose a lighter colored product, more of the sun's energy is reflected and less heat is absorbed into the pavement surface. This helps reduce urban 'heat island effect' and carries a number of environmental benefits.

We have implemented initiatives that continue to minimize our use of fossil fuels, conserve water and replace cement in our products, while producing the highest quality product.





Revolutionary EcoTerra technology offers a sustainable paving solution with its cement-free face-mix. It provides high compressive strength, low absorption, and remarkable colorfastness, all while contributing up to a 15% reduction in carbon dioxide emissions. Additionally, EcoTerra products are designed to be free of efflorescence.





# Permeable Pavements ©

Unilock introduced the first permeable paver to North America in 1991. Long used to manage water in commercial projects, in recent years, increased storm events and residential flooding have motivated more and more homeowners to install permeable pavers in their own projects.

At first glance, permeable pavers look similar to traditional pavers. The difference lies in the width of the joint between units, the material used to fill the joints, and the base upon which the pavers are installed. Wider joints, permeable joint material and an open graded base design all work together to direct water through the surface and into the subsoil below, instead of flowing off the surface and into overburdened storm sewer systems.



Special materials are used in the joints and in the permeable base below, to encourage water to flow through.

Some homeowners install rainwater collection systems underneath their paver projects to supply water to in-ground sprinkler systems.



### **Permeable Paver Benefits**



### **Reduced Flooding**

Storm sewers are less likely to overflow when more rainwater flows through the pavement surface.



### Improved Filtration

Road salts, pesticides, oil and other harmful pollutants are naturally filtered through a permeable system before they reach rivers and lakes.



#### **Increased Square Footage**

Installing a permeable driveway can enable homeowners who live in regions where the ratio of impervious lot coverage is restricted, to install new landscape features such as a pool.



#### Safety

Decreased puddling on the surface of permeable pavement will reduce ice build-up in winter.



### **Long-term Savings**

Rainwater collection systems beneath pavers can reduce the expense of water used for irrigation and may be eligible for tax credits and subsidies.



Keep an eye out for our permeable icon throughout our product pages.

While all segmental paving can be permeable to some degree, these products feature special spacer bars that promote exceptional flow-through.

**ECO-HEX**™

ECO-PRIORA™ PREMIER

**ECO-PROMENADE**™

NORDIC COBBLE™

TRIBECA COBBLE™

TREO SMOOTH™

**TOWN HALL**\*





# Collections


Unilock Collections streamline the product selection process by offering pavers, walls, steps and coping that will work well together to enhance any outdoor space.

Umbriano® Collection (Grenada White) 62

## Windermere

COLLECTION

Classic look with budget-friendly appeal





ENTRANCES & WALKWAYS



VERTICAL FEATURES

### DRIVEWAYS



STEPS & COPING



### SMOOTH

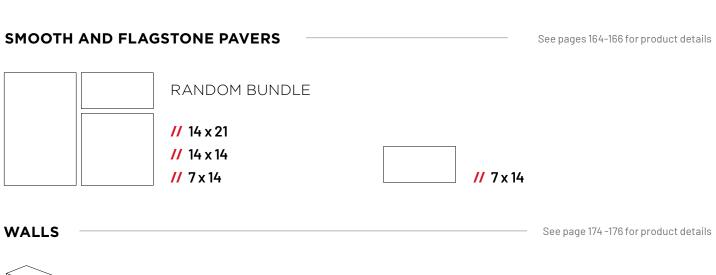


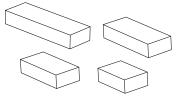
### FLAGSTONE





### Windermere collection





// Lineo™ Dimensional Smooth

4 unit Random Bundle

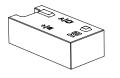


// Pisa™ Smooth Standard / Corner

21 x 11"

### **COPING**



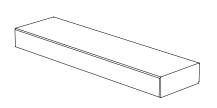


// Pisa Smooth Jumper Standard / Corner

21 x 11"

### STEPS See page 200 for product details





// SienaStone Smooth
72"Step

72 x 20"

## $Metro^{M}$


### COLLECTION

Upgrade your outdoor space with this cost-efficient collection





PATIOS & POOL DECKS




VERTICAL FEATURES

### ENTRANCES & DRIVEWAYS



STEPS & COPING









DUSK



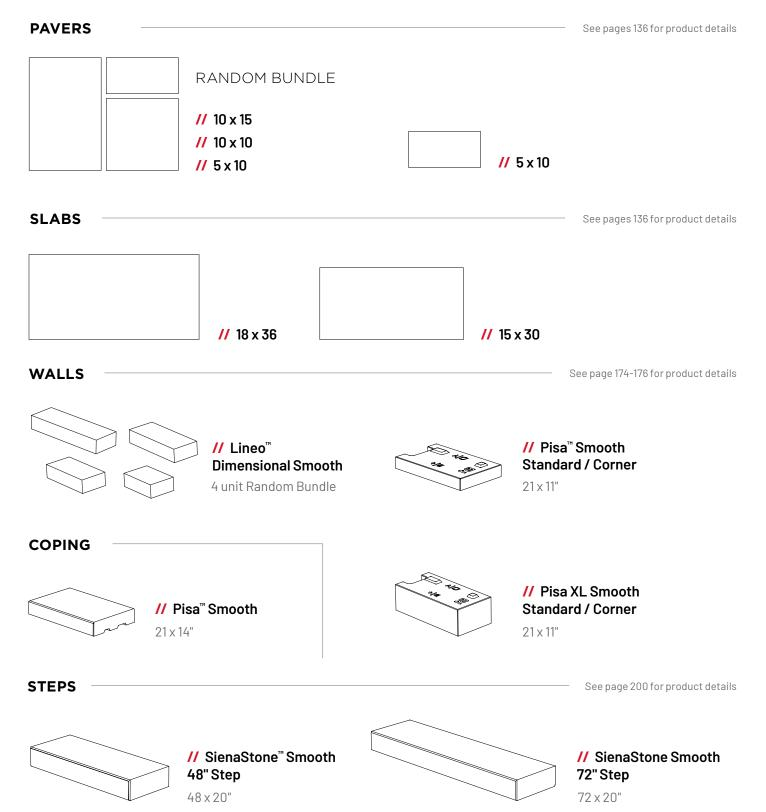
SAFARI



CHARCOAL



### Metro™ collection






## Beacon Hill


COLLECTION

From contemporary to traditional, this collection has something for everyone





PATIOS & POOL DECKS



VERTICAL FEATURES

### ENTRANCES & DRIVEWAYS



STEPS & COPING



#### SMOOTH PAVERS AND WALLS









FOSSIL

GRANITE FUSION

OPAL BLEND

OAT BEIGE

#### FLAGSTONE PAVERS / PITCHED WALLS





COPING WALL ACCENT





FOSSIL

GRANITE FUSION

DARK CHARCOAL

TEXTURED WALLS










FOSSIL

GRANITE FUSION

OPAL BLEND

DARK CHARCOAL



## Beacon Hill collection

SMOOTH AND FLA	AGSTONE PAVERS		See page 110-112 for product details
	RANDOM BUNDLE		
	// 22½ x 15 // 15 x 15 // 7½ x 15	// 7½ x 15 Smooth On	ly
SMOOTH SLAB			See page 114 for product details
	// 22½ x 37½"		
SMOOTH, PITCHEI	D AND TEXTURED WAL	L AND STEP	See pages 183-186 for product details
	// U-Cara Fascia Panel	// U-Cara Accent	
	18 x 6"	9×3"	
	// 2 Unit Corner Bundle 21×6" 9×6"		
SMOOTH COPING			— See page 201 for product details

// 24 x 14"


Fullnose or Chamfered



# Urban

## COLLECTION

Out with the old, in with the Urban!





PATIOS & POOL DECKS



VERTICAL FEATURES

### ENTRANCES & WALKWAYS



STEPS & COPING








INDIANA BUFF



STERLING



DARK CHARCOAL



## Urban collection


PAVERS			See pages 162 for product details
	RANDOM BUNDLE  // 22½ x 15  // 15 x 15  // 7½ x 15	// 9 x 9" // 7½ x 15	
SLABS			See pages 162 for product details
	// 18 x 36	// 18 x 24	
WALL AND STEP			See pages 183-186 for product details
	U-Cara Fascia Panel	// 2 Unit Corner Bundle 21×6" 9×6"	
COPING			See page 197 for product details
		// 35½ x 19" Fullnose or Chamfer	red



## Umbriano

COLLECTION

Sleek, modern look of granite





PATIOS & POOL DECKS



VERTICAL FEATURES

### DRIVEWAYS & ENTRANCES



STEPS & COPING





FRENCH GREY



GRENADA WHITE



SUMMER WHEAT



WINTER MARVEL



MIDNIGHT SKY

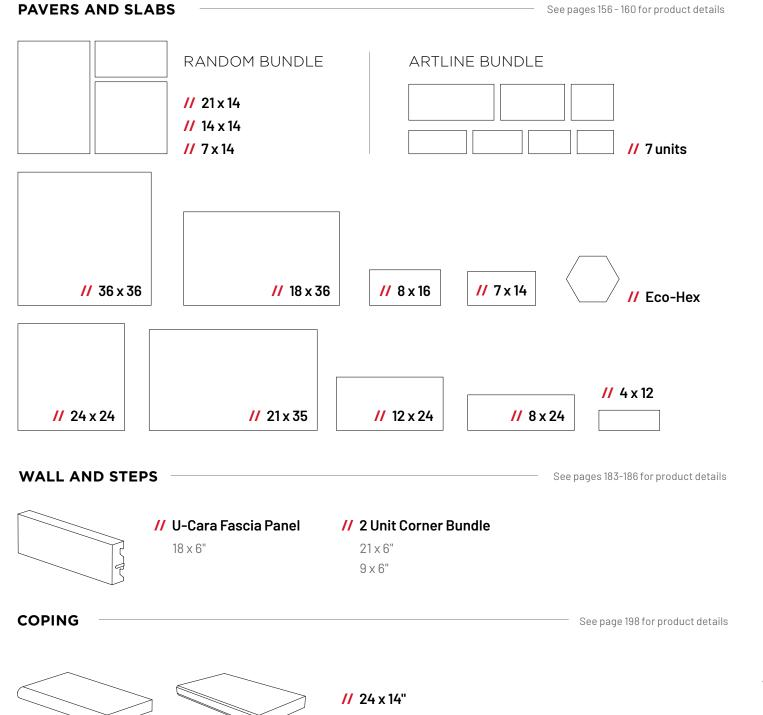








## Umbriano collection



Fullnose or Chamfered



# Arcana

COLLECTION

A bold choice for contemporary luxury





PATIOS & POOL DECKS



VERTICAL FEATURES

### ENTRANCES & WALKWAYS



STEPS & COPING



#### SLABS




#### SMOOTH WALL

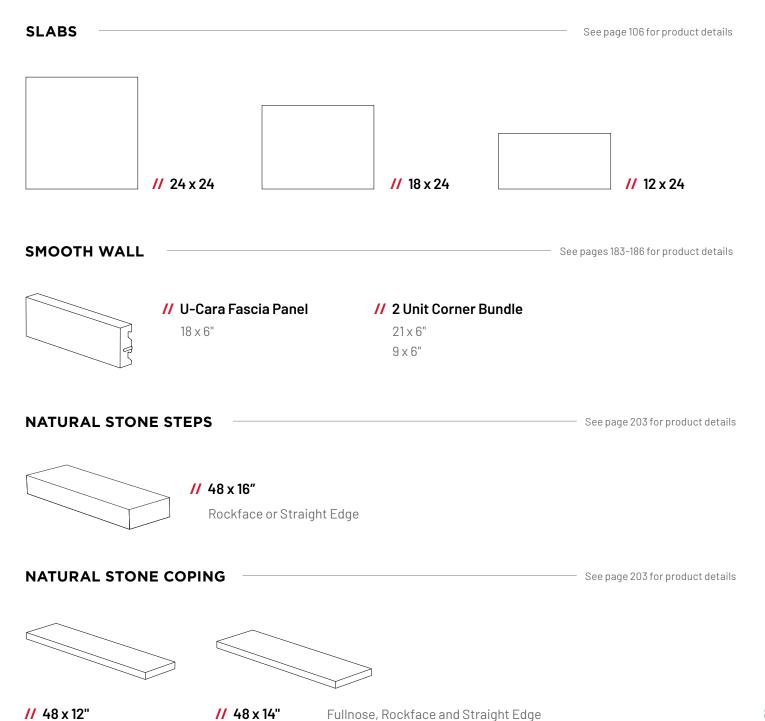


#### NATURAL STONE STEPS & COPING





## Arcana™ collection



# Natural Stone

PRODUCT LINE

Natural beauty that endures





PATIOS



POOL DECKS

### ENTRANCES & WALKWAYS




STEPS & COPING



## Natural Stone

#### **INDIVIDUAL SLABS**

Sawn Edge



24 x 24 23½ x 23½ x ½" 590 x 590 x 22mm



12 x 24 11½ x 23¼ x ¾" 290 x 590 x 22mm

24 x 36 23½ x 35 x ½" 590 x 890 x 22mm



18 x 24 17<sup>3</sup>/<sub>8</sub> x 23<sup>1</sup>/<sub>4</sub> x <sup>7</sup>/<sub>8</sub>" 440 x 590 x 22mm



CASCADE SANDSTONE





GREYFIELD SANDSTONE




BLACK RIVER LIMESTONE

### 4 UNIT RANDOM BUNDLE

Sawn Edge

Stone Cliff Grey and Hearthstone only



24 x 24 23½ x 23½ x 1½" 590 x 590 x 38mm

12 x 24 11½ x 23¼ x 1½" 290 x 590 x 38mm

24 x 36 23½ x 35 x 1½" 590 x 890 x 38mm

18 x 24 17<sup>3</sup>/<sub>8</sub> x 23<sup>1</sup>/<sub>4</sub> x 1<sup>1</sup>/<sub>2</sub>" 440 x 590 x 38mm



STONE CLIFF GREY SANDSTONE



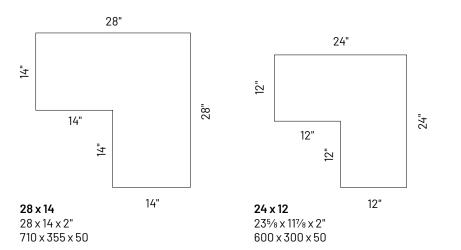
HEARTHSTONE LIMESTONE Slabs only

**▲ NEW** 

#### **NEW CORNER COPING**

Fullnose and Straight Edge

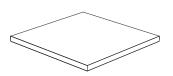
Corner coping provides seamless  $90^{\circ}$  corners for pool, walls and so much more.



#### **NEW INSERT COPING**

Sawn Edge

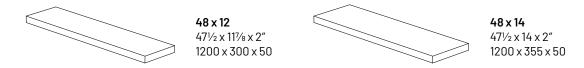
Insert coping is ideal for those retractable pool covers. Allowing easy access while keeping a continuous look and feel.



24 x 24 x 2" 600 x 600 x 50mm

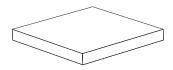
#### **COPING**

Fullnose, Rockface and Straight Edge

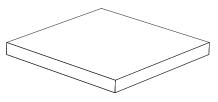


#### **PILLAR CAPS**

Rockface and Straight Edge



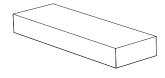
**24" PILLAR CAP** 235% x 235% x 25%" 600 x 600 x 64mm



**28" PILLAR CAP** 28 x 28 x 25 %" 710 x 710 x 64mm

#### **STEP**

Rockface and Straight Edge



**48 x 16** 47½ x 15¾ x 5⅓" 1200 x 400 x 150

#### **EDGE DETAILS**







Straight Edge



# Elegance


PRODUCT LINE

Deep rich colors and timeless textures





DRIVEWAYS




VERTICAL FEATURES

### ENTRANCES & WALKWAYS



PATIOS





# Copthorne®

Inspired by the enduring charm of European street pavers, Copthorne combines classic beauty with exceptional strength—up to four times that of traditional concrete. Crafted from varied stone textures, its authentic, richly colored surface elevates any space with sophistication and lasting resilience, making it the ultimate choice for a timeless elegance.

See page 120 for product details






## Courtstone®

With its polished finish and old-world sophistication, Courtstone transforms driveways and walkways into luxurious landscapes. Cast from authentic European cobblestones yet manufactured for exceptional interlock and ease of installation, its rich, versatile color palette makes Courtstone a go-to for creating striking driveways, intricate borders, and standout banding accents.

See page 122 for product details








# Richcliff®

Inspired by the rugged beauty of natural cut flagstone, Richcliff blends durability with timeless aesthetics for driveways, patios, and commercial spaces. Its multitude of stone textures create a seamlessly random, organic look that echos nature's design, yet it's built to withstand the elements without cracking or fading. Richcliff delivers timeless beauty with lasting resilience.

See page 144 for product details





## Town Hall®

Modeled after iconic North American clay pavers, Town Hall brings historic charm to traditional and permeable landscapes alike. Its deep colors and classic silhouette are ideal for borders, statement accents or driveways. Each paver is cast from a blend of surfaces to deliver a vintage, streetscape allure that enriches any project with a sense of heritage.



11





## Rivercrest®

Designed to evoke the timeless beauty of stacked flagstone, Rivercrest offers the elegance and character of natural stone with the durability, affordability, and ease of installation of a high-quality wall system. Perfect for garden walls and pillars, Rivercrest blends seamlessly with any landscape, offering an award-winning solution for modern yet classic outdoor design.

### **SELEGANCE**

See page 180 for product details



Buff with Ledgestone™ coping






# Pavers & Slabs

From traditional shapes and textures to the most advanced technology and unique styles, the choices available in our paver collection are unrivaled in the industry.





#### PRODUCT PAIRINGS



#### Pool & Wall Coping

Umbriano° Coping See page 198



#### Walls

U-Cara° Umbriano Finish See page 183



#### Steps

U-Cara° Umbriano Finish See page 183

TOP Corvara
BOTTOM Modena



## Arcana™

Exclusive to **UNILOCK** 









AVORIO

MODENA

CORVARA

VIVANTO

INDIVIDUAL UNITS PEDESTRIAN ONLY

Enhanced Surface

24 x 24 23% x 23% x 2" 606 x 606 x 50mm



18 x 24 17% x 23% x 2" 453 x 606 x 50mm



12 x 24 11% x 23% x 2" 301 x 606 x 50mm





#### PRODUCT PAIRINGS



Pool & Wall Coping
Beacon Hill™ Coping
See page 201



**Walls** U-Cara° See page 183



**Steps**SienaStone<sup>™</sup> Smooth
See page 200

TOP Granite Fusion with Mattoni™ (Dark Charcoal) accent Vertical Features: Lineo™ Dimensional Stone (Granite) with Beacon Hill™ (Granite Fusion) coping

BOTTOM Umbriano finish mix (Winter Marvel and French Grey) blended on site







### $Artline^{M}$



### **SMOOTH FINISH**







FOSSIL GRANITE FUSION

STERLING

### NEW UMBRIANO\* FINISH - EASYCLEAN







WINTER MARVEL FRENCH GREY

MIDNIGHT SKY

### 7 UNIT RANDOM BUNDLE DRIVE FRIENDLY -

	7½ x 17¾ x 3⅓" 187 x 450 x80mm	7½ x 13¾ x 3⅓" 187 x 338 x 80mm	7½ x 8% x 3½" 187 x 225 x 80mm

41/8 x 12 x 31/8"	41/8 x 101/4 x 31/8"	$4\frac{7}{8} \times 8\frac{3}{4} \times 3\frac{1}{8}$ "	$4\frac{7}{8} \times 7\frac{5}{8} \times 3\frac{1}{8}$ "
125 x 305 x 80mm	125 x 260 x 80mm	125 x 219 x 80mm	125 x 193 x 80mm











U-Cara® Pitched See page 183

Walls



**Steps** SienaStone<sup>™</sup> Smooth See page 200

**TOP** Fossil with Holland Premier™ (Dark Charcoal) accents

 $\textbf{Vertical Features:} \ \textbf{U-Cara}^{\text{``}} (\textbf{Pitched Fossil}) \ \textbf{and} \ (\textbf{Smooth Dark Charcoal}) \ \textbf{banding with Brussels Fullnose}^{\text{``'}} (\textbf{Charcoal}) \ \textbf{Charcoal}) \ \textbf{Smooth Dark Charcoal}) \ \textbf{Smooth Dark Charcoal}) \ \textbf{Charcoal}) \$ 

 $\textbf{BOTTOM} \qquad \textbf{Granite Fusion with Copthorne (Basalt) and Beacon Hill Smooth (Opal Blend) accents}.$ 

U-Cara Pitched (Granite Fusion) retaining wall with Opal Blend accent and Natural Stone coping and steps.



# Beacon Hill<sup>™</sup> Flagstone







**GRANITE FUSION** 

FOSSIL

### **3 UNIT RANDOM BUNDLE** 60MM & 80MM

60mm not suitable for vehicular applications. 80mm can handle vehicular loads.



Large Rectangle  $15 \times 22\frac{1}{2} \times 2\frac{3}{8} (3\frac{1}{8})$ "  $380 \times 570 \times 60 (80)$  mm

Small Rectangle  $7\frac{1}{2} \times 15 \times 2\frac{3}{8} (3\frac{1}{8})^{11}$   $190 \times 380 \times 60 (80)$  mm

Square 15 x 15 x 2<sup>3</sup>/<sub>8</sub> (3<sup>1</sup>/<sub>8</sub>)" 380 x 380 x 60 (80) mm







Pool & Wall Coping

Beacon Hill™ Coping See page 201



Walls

U-Cara® Smooth See page 183



Steps

SienaStone<sup>™</sup> Smooth See page 200

**TOP** Granite Fusion with Copthorne® (Basalt) accents **BOTTOM** Granite Fusion with Dark Charcoal accent



Now available in Opal Blend and Oat Beige





### Beacon Hill Smooth



#### **SMOOTH FINISH**





**GRANITE FUSION** 

FOSSIL

#### **NEW EASYCLEAN TECHNOLOGY**





OPAL BLEND

**▲ NEW** 

OAT BEIGE

**▲ NEW** 

#### **3 UNIT RANDOM BUNDLE** 60MM & 80MM

Large Rectangle 15 x 22½ x 2¾ (3½)" 380 x 570 x 60 (80) mm

Small Rectangle 7½ x 15 x 2¾ (3½)" 190 x 380 x 60 (80) mm Square 15 x 15 x 2<sup>3</sup>/<sub>8</sub> (3<sup>1</sup>/<sub>8</sub>)" 380 x 380 x 60 (80) mm

60mm not suitable for vehicular applications. 80mm can handle vehicular loads.

### SMALL RECTANGLE SOLD SEPARATELY












7½ x 15 x 2¾ (3½)" 190 x 380 x 60 (80) mm

112





Now available in Opal Blend and Oat Beige





## Beacon Hill™

### Slabs



#### **SMOOTH FINISH**





**GRANITE FUSION** 

FOSSIL

### **NEW EASYCLEAN TECHNOLOGY**





OPAL BLEND


**▲ NEW** 


OAT BEIGE

### INDIVIDUAL UNIT PEDESTRIAN ONLY



 $22\frac{1}{2} \times 37\frac{1}{2} \times 2\frac{3}{8}$ " 570 x 950 x 60mm







Pool & Wall Coping

Beacon Hill™ Coping See page 201



Walls

U-Cara® Smooth See page 183



Steps

SienaStone<sup>™</sup> Smooth See page 200

**TOP** Fossil with Copthorne® (Basalt) accent

**BOTTOM** Steel Mountain with Copthorne® (Basalt) accent









# Bristol Valley®

### Exclusive to **UNILOCK**







STEEL MOUNTAIN

**FOSSIL** 

### 3 UNIT RANDOM BUNDLE PEDESTRIAN ONLY

Large Rectangle 15 x 22½ x 2¾8" 380 x 570 x 60mm

Small Rectangle  $7\frac{1}{2} \times 15 \times 2\frac{3}{8}$ "  $190 \times 380 \times 60$ mm

Square 15 x 15 x 23/8" 380 x 380 x 60mm







Pool & Wall Coping Brussels Dimensional See page 118



Walls Brussels Dimensional See page 172



**Steps**Natural Stone
See page 203

 $\textbf{TOP} \hspace{1cm} \textbf{Sandstone with Town Hall}^{\circ} \textbf{(Burgundy Red) and Courtstone}^{\circ} \textbf{(Basalt) accents}$ 

**BOTTOM** Sandstone

# Brussels Block











SANDSTONE

SIERRA

**▲ NEW** 

LIMESTONE

CHARCOAL XL, Standard and fullnose

INDIVIDUAL UNITS	DRIVE FRIENDLY			——— Antiqued Finish
XL Ston 8½ x 13³ 208 x 34		Standard Stone 61% x 81/4 x 23/4" 173 x 208 x 70mm	Half Stone 4 x 67% x 23/4" 104 x 173 x 70mm	

**FULLNOSE COPING** 

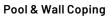
Antiqued Finish











Umbriano° See page 198



Walls

Rivercrest® Wall See page 180



Steps

Natural Stone See page 203

TOP 3 Color Blend (Blended on site)BOTTOM 3 Color Grey Blend (Blended on site)







# Copthorne

### Exclusive to **UNILOCK**





**BURGUNDY RED** 



**BURNT CLAY** 



OLD OAK




3 COLOR BLEND Blended on Site




ARCTIC GREY



STEEL BLUE




BASALT



3 COLOR GREY BLEND Blended on Site

INDIVIDUAL UNIT DRIVE FRIENDLY







Pool & Wall Coping Umbriano°



See page 198



Walls

Rivercrest® Wall See page 180



Steps

Natural Stone See page 203

TOP Basalt, Belgian Blue, and Dawn Mist (Blended on Site) with Copthorne  $^\circ$  accents Basalt with Umbriano® (Summer Wheat) walkway







### Courtstone

Exclusive to **UNILOCK** 









BASALT

BELGIAN BLUE

BASALT / BELGIAN BLUE Blended on Site







DAWN MIST

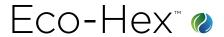
PEBBLE TAUPE

DAWN MIST / PEBBLE TAUPE Blended on Site

5 UNIT RANDOM BUNDLE DRIVE FRIENDLY



XL Rectangle 51/8 x 83/8 x 23/8" 130 x 215 x 60mm Large Rectangle 51/8 x 71/4 x 23/8" 130 x 185 x 60mm Small Rectangle 51/8 x 53/4 x 23/8" 130 x 145 x 60mm Rectangle 51/8 x 61/2 x 23/8" 130 x 165 x 60mm Square 51/8 x 51/8 x 23/8" 130 x 130 x 60mm
















WINTER MARVEL

FRENCH GREY

MIDNIGHT SKY

INDIVIDUAL UNIT PERMEABLE DRIVE FRIENDLY

Umbriano® Finish






8 x 8 71/8 x 71/8 x 23/8" 200 x 200 x 60mm

### Eco-Priora<sup>™</sup> Premier **⊘**











OPAL BLEND

STEEL GREY BLEND

INDIVIDUAL UNIT PERMEABLE DRIVE FRIENDLY


**5 x 10** 4<sup>3</sup>/<sub>4</sub> x 9<sup>1</sup>/<sub>2</sub> x 3<sup>1</sup>/<sub>8</sub>" 120 x 240 x 80mm



## Eco-Promenade®













**EcoTerra** 

Reduced carbon emissions and

refined surface protection

LIGHT OPAL BLEND LIGHT STEEL GREY BLEND

INDIVIDUAL UNIT PERMEABLE DRIVE FRIENDLY

Enhanced Surface

**4 x 12** 3%x 11% x 3%" 100 x 300 x 80mm



### Eco-Promenade \* Smooth ENDURACOLOR











OPAL BLEND

INDIVIDUAL UNIT PERMEABLE DRIVE FRIENDLY

3 x 12 21/8 x 111/8 x 31/8" 75 x 300 x 100mm









Umbriano° See page 198



Walls

U-Cara<sup>®</sup> Umbriano See page 183



Steps

Natural Stone See page 203

TOP Granito (Sabia Hex) with Copthorne® (Basalt) border and U-Cara® Smooth (Granite Fusion) wall with Ledgestone® (Buff) coping

**BOTTOM** Granito (Notte Hex)



### Granito<sup>™</sup>

Exclusive to **UNILOCK** 



### **3 UNIT RANDOM BUNDLE**

FLAGSTONE TEXTURE







NOTTE SABIA SCURO

PEDESTRIAN ONLY



Large Rectangle 141/4 x 211/4 x 23/8" 360 x 540 x 60mm

Small Rectangle 7 x 14½ x 2¾" 180 x 360 x 60mm Square 141/4 x 141/4 x 23/8" 360 x 360 x 60mm

HEX UNIT DRIVE FRIENDLY

SMOOTH TEXTURE







NOTTE SABIA SCURO



8 x 8 7% x 7% x 23/4" 200 x 200 x 70mm

## Granito<sup>™</sup> Mix











NOTTE BLEND

### 3 FINISH MIXED BUNDLE DRIVE FRIENDLY



7 x 14 x 31/8" 180 x 360 x 80mm



7 x 14 x 31/8" 180 x 360 x 80mm



7 x 14 x 31/8" 180 x 360 x 80mm



# Il Campo<sup>®</sup>











DARK CHARCOAL

GRANITE BLEND

LIGHT GREY

SANDSTONE

70MM & 80MM DRIVE FRIENDLY

Brushed Finish

4 x 8

 $3\% \times 7\% \times 2\%$ "  $100 \times 200 \times 70$ mm Dark Charcoal only

7 x 14 7 x 141/4 x 31/8" 180 x 360 x 80mm Dark Charcoal only

8 x 16 7% x 15<sup>3</sup>/<sub>4</sub> x 2<sup>3</sup>/<sub>4</sub>" 200 x 400 x 70mm All Colors

100MM DRIVE FRIENDLY

See page 140 for additional finishes.

8 x 24 7%8 x 23<sup>5</sup>/8 x 4" 200 x 600 x 100mm Not available in Sandstone

4 x 12 3%x 11% x 4" 100 x 300 x 100mm Not available in Sandstone



## Hollandstone & Double Holland











NATURAL SIERRA

GRANITE CHARCOAL

INDIVIDUAL UNITS DRIVE FRIENDLY

Hollandstone - 4 x 8 3 % x 7 % x 2 3 % " 100 x 200 x 60mm



**Double Holland - 8 x 8** 7% x 7% x 2%" 200 x 200 x 60mm

Not available in Sierra



## Holland Premier













**GRANITE FUSION** 

OPAL BLEND

DARK CHARCOAL

INDIVIDUAL UNITS DRIVE FRIENDLY

4 x 8 3 % x 7 % x 2 3/8" 100 x 200 x 60mm







Pool & Wall Coping

Beacon Hill™ Coping See page 201



Walls

U-Cara<sup>®</sup> Smooth See page 183



Steps

SienaStone<sup>™</sup> Smooth See page 200

TOP Granite Fusion and Dark Charcoal mix (Blended on site)BOTTOM Sable Blend with Beacon Hill™ Smooth accent








## Mattoni™

Exclusive to **UNILOCK** 



### **ANTIQUED FINISH**

**GRANITE FUSION** 









#### **GRANITO BRUSHED FINISH**






See page 128 for additional Granito sizes.


NOTTE

SCURO

INDIVIDUAL UNIT DRIVE FRIENDLY

$2\frac{3}{8} \times 9\frac{1}{2} \times 2\frac{3}{4}$ "
60 x 240 x 70mn







Pool & Wall Coping

Pisa<sup>™</sup> Smooth See page 199



Walls

Pisa Smooth See page 176



Steps

SienaStone<sup>™</sup> Smooth See page 200

TOP Dusk with Charcoal accent

BOTTOM Safari with Copthorne® (Basalt)

# $Metro^{^{\scriptscriptstyle{\mathsf{M}}}}$









SAFARI DUSK

CHARCOAL 60mm slab and Rectangle only

IT RANDOM				
	Large Rectangle 10 x 15 x 2 <sup>3</sup> / <sub>4</sub> " 250 x 375 x 70mm	Square 10 x 10 x 2 <sup>3</sup> / <sub>4</sub> " 250 x 250 x 70mm	Small Rectangle 5 x 10 x 2 <sup>3</sup> / <sub>4</sub> " 125 x 250 x 70mm	
S PEDESTI	RIAN ————			

5 x 10 x 2<sup>3</sup>/<sub>4</sub>" 125 x 250 x 70m Charcoal only


## 











OPAL BLEND GRANITE FUSION

DARK CHARCOAL

INDIVIDUAL UNIT PERMEABLE DRIVE FRIENDLY

Exclusive to **UNILOCK** 



Trapezoid  $3^{5/8} \times 3^{3/4} \times 2^{3/8}$ "  $89.9 \times 94 \times 60$ mm



### Northshore<sup>™</sup>







### **PRODUCT PAIRINGS**



Pool & Wall Coping

Beacon Hill™ Coping See page 201



Walls

U-Cara Pitched See page 183



Steps

SienaStone<sup>™</sup> Smooth See page 200



**FOSSIL** 

GRANITE FUSION



**STERLING** 

DARK CHARCOAL Small Rectangle only

3 UNIT RANDOM BUNDLE DRIVE FRIENDLY

Large Rectangle 17<sup>3</sup>/<sub>4</sub> x 11<sup>7</sup>/<sub>8</sub> x 2<sup>3</sup>/<sub>4</sub>" 450 x 300 x 70mm


Square 11½ x 11½ x 2¾" 300 x 300 x 70mm Small Rectangle 51/8 x 111/8 x 23/4" 150 x 300 x 70mm SMALL RECTANGLE


SOLD SEPARATELY

_		

5% x 11% x 23/4" 150 x 300 x 70mm Dark Charcoal only









### Pool & Wall Coping

Beacon Hill<sup>™</sup> Coping See page 201



### Walls

U-Cara® Pitched See page 183



#### Walls

U-Cara Smooth See page 183



### Steps

SienaStone<sup>™</sup> Smooth See page 200

**TOP** Opal Blend, Steel Grey Blend, Granite Blend and Black Granite with Beacon Hill™ Slab (Opal Blend) banding

**BOTTOM** Opal Blend, Steel Grey Blend, Granite Blend and Black Granite

### **ENDURACOLOR**

### Promenade<sup>\*\*</sup>



### SMOOTH FINISH DRIVE FRIENDLY





OPAL BLEND

8 x 24 71/8 x 235/8 x 4" 200 x 600 x 100mm

4 x 16 31/8 x 153/4 x 4" 100 x 400 x 100mm


4 x 12 37/8x 117/8 x 4" 100 x 300 x 100mm

### IL CAMPO FINISH DRIVE FRIENDLY









LIGHT GREY

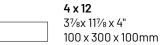
**GRANITE BLEND** 

STEEL GREY BLEND

DARK CHARCOAL



8 x 24 71/8 x 235/8 x 4" 200 x 600 x 100mm



See page 130 for additional shapes.

SERIES FINISH DRIVE FRIENDLY

**Exposed Granite** 






8 x 24 71/8 x 235/8 x 4" 200 x 600 x 100mm

4 x 12 31/8 x 111/8 x 4" 100 x 300 x 100mm

**BLACK GRANITE** 







### Pool & Wall Coping

Beacon Hill™ Coping See page 201



### Walls

U-Cara® Pitched See page 183



### Walls

U-Cara Smooth See page 183



### Steps

SienaStone<sup>™</sup> Smooth See page 200


 $\textbf{TOP} \hspace{1cm} \textbf{Frost with Copthorne}^{\circ}(\textbf{Basalt}) \, \textbf{accent}$ 

**BOTTOM** Metallic Grey



# Revela™









FROST METALLIC GREY SAVANNAH

Large Rectangle 14 x 21 x 31/6" 360 x 540 x 80mm	3 UNIT RANDOM BUNDLE DRIVE FRIENDLY					
Small Rectangle Square 7x14x31/8" 14x14x31/8"			14 x 21 x 31/6" 360 x 540 x 80mm Small Rectangle	•		


180 x 360 x 80mm 360 x 360 x 80mm Enhanced Surface

SLAB	PEDESTRIAN ONLY	
		211/4 x 351/2 x 2 <sup>3</sup> /8"
		540 x 900 x 60mm

Metallic Grey only

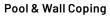
3%x 11% x 4" 100 x 300 x 100mm

4 x 12 DRIVE FRIENDLY









Umbriano See page 198



Walls

Rivercrest® Wall See page 180



Steps

Natural Stone See page 203

**TOP** Dawn Mist and Pebble Taupe (Blended on Site)

**BOTTOM** Smoke Shale (Large Rectangle)







## Richcliff\*

Exclusive to **UNILOCK** 











SMOKE SHALE

DAWN MIST

PEBBLE TAUPE


PEBBLE TAUPE / DAWN MIST Blended on Site

<b>3 UNIT RANDOM BUNDLE</b>	DRIVE FRIENDLY ——	
Doctorale	Causes	Small Deatangle

	Rectangle	Square	Small Rectangle
	81/8 x 111/8 x 23/8"	81/8 x 81/8 x 23/8"	5% x 8% x 23/8"
	226 x 300 x 60mm	226 x 226 x 60mm	150 x 226 x 60mm

LARGE RECTANGLE	PEDESTRIAN ONLY
-----------------	-----------------

11% x 20% x 23/6" 302 x 528 x 60mm





TOP Umbriano (French Grey)

BOTTOM Umbriano (Grenada White)







## Skyline™

Perfect for roof decks and other raised floor applications.



#### UMBRIANO\* FINISH



SUMMER WHEAT



WINTER MARVEL



GRENADA WHITE



FRENCH GREY



Exclusive to UNILOCK

MIDNIGHT SKY

#### **SMOOTH FINISH**




OPAL BLEND ENDURACOLOR



LIGHT GREY
TRADITIONAL

#### INDIVIDUAL UNITS PEDESTRIAN ONLY



24 x 24 23<sup>5</sup>/<sub>8</sub> x 23<sup>5</sup>/<sub>8</sub> x 2" 600 x 600 x 50mm



12 x 24 117/8 x 23<sup>5</sup>/8 x 2" 300 x 600 x 50mm

Ask us about our new Skyview<sup>™</sup> pedestal system.

## Series™











BLACK GRANITE

MOUNTAIN MIST

**GLACIER** 

70MM DRIVE FRIENDLY

Exposed Granite

4 x 8 37% x 77% x 23/4" 100 x 200 x 70mm Black Granite only 8 x 8 7% x 7% x 23/4" 200 x 200 x 70mm All Colors

		_

8 x 16 7% x 153/4 x 23/4" 200 x 400 x 70mm All Colors

100MM DRIVE FRIENDLY

See page 140 for additional finishes.

8 x 24 7% x 235% x 4" 200 x 600 x 100mm Black Granite only

10 BI

4 x 12 3%x 11% x 4" 100 x 300 x 100mm Black Granite only



## Soreno™













TOSCANA BEIGE

LIGHT GRANITE

DARK CHARCOAL (Blasted Surface)

INDIVIDUAL UNIT PEDESTRIAN ONLY

Exclusive to **UNILOCK** 



Enhanced Surface

16 x 32 x 2" 407 x 815 x 50mm









Umbriano See page 198



Walls

Rivercrest® Wall See page 180



Steps

Natural Stone See page 203

TOP Basalt

BOTTOM 3 Color Blend







## Town Hall \*

Exclusive to **UNILOCK** 





**BURGUNDY RED** 



**BURNT CLAY** 



OLD OAK




3 COLOR BLEND Blended on Site



BASALT

INDIVIDUAL UNIT PERMEABLE DRIVE FRIENDLY





Pool & Wall Coping
Beacon Hill™ Coping
See page 201



**Walls** Quarry<sup>™</sup> Smooth See page 178



**Steps** SienaStone<sup>™</sup> Smooth See page 200



## **Trevia**<sup>m</sup>

#### **SMOOTH FINISH**








DUNE STORM PLATINUM

#### **FLAMED FINISH**







DUNE PLATINUM **STORM** 

#### **3 UNIT RANDOM BUNDLE** 60MM & 80MM

60mm not suitable for vehicular applications. 80mm can handle vehicular loads.



Large Rectangle 15 x 22½ x 23/8 (31/8)" 380 x 570 x 60 (80) mm

Small Rectangle  $7\frac{1}{2} \times 15 \times 2\frac{3}{8} (\frac{3}{8})$ "

Square 15 x 15 x 23/8 (31/8)" 190 x 380 x 60 (80) mm 380 x 380 x 60 (80) mm

#### **SMALL RECTANGLE**

SOLD SEPARATELY

Smooth only

 $7\frac{1}{2} \times 15 \times 2\frac{3}{8} (3\frac{1}{8})$ " 190 x 380 x 60 (80) mm


INDIVIDUAL UNIT PEDESTRIAN ONLY

12 x 24 11% x 235/8 x 23/8" 300 x 600 x 60mm

Smooth only

152

## Treo Smooth



#### **PRODUCT PAIRINGS**



**Pool & Wall Coping** 

Pisa<sup>™</sup> Smooth See page 199



Walls

Pisa Smooth See page 176



Steps

SienaStone<sup>™</sup> Smooth See page 200





GRANITE BLEND

3 UNIT RANDOM BUNDLE PERMEABLE DRIVE FRIENDLY



Large Rectangle 9½ x 13<sup>3</sup>½ x 3½" 233 x 349 x 80mm Square 9½ x 9½x 3½" 233 x 233 x 80mm Small Rectangle 45/8 x 91/4 x 31/8" 116 x 223 x 80mm

## Tribeca Cobble®











Exposed Granite

CRYSTALLINE BASALT


PEPPERED GRANITE

3 UNIT RANDOM BUNDLE PERMEABLE DRIVE FRIENDLY

Large Rectangle 5 x 12 x 2<sup>3</sup>/<sub>4</sub>" 130 x 305 x 70mm

Medium Rectangle 5 x 9 x 2<sup>3</sup>/<sub>4</sub>" 130 x 230 x 70mm Small Rectangle 5 x 7 x 2<sup>3</sup>/<sub>4</sub>" 130 x 175 x 70mm







Pool & Wall Coping

Umbriano° See page 198



Walls

U-Cara® Umbriano See page 183



Steps

Natural Stone See page 203

**TOP** Summer Wheat

**BOTTOM** Winter Marvel with Copthorne® (Basalt) accents and Natural Stone steps

#### **ENDURACOLOR**





## Umbriano<sup>®</sup> 50 & 60mm

#### Exclusive to **UNILOCK**













SUMMER WHEAT

WINTER MARVEL

**GRENADA WHITE** 

FRENCH GREY

MIDNIGHT SKY

#### 3 UNIT RANDOM BUNDLE PEDESTRIAN ONLY



Large Rectangle 14 x 21 x 23/8" 360 x 540 x 60mm

Small Rectangle  $7 \times 14 \times 2^{3}/8$ " 180 x 360 x 60mm

Square 14 x 14 x 2<sup>3</sup>/<sub>8</sub>" 360 x 360 x 60mm **SMALL RECTANGLE** SOLD SEPARATELY

_		
l		- 1
l		- 1
l		- 1
1		
l		- 1

 $7 \times 14 \times 2^{3/8}$ " 180 x 360 x 60mm

#### INDIVIDUAL UNIT PEDESTRIAN ONLY



 $9 \times 9 \times 2^{3}/8$ " 228 x 228 x 60mm Midnight Sky only



**NEW ECO-HEX** ORIVE FRIENDLY



8 x 8


71/8 x 71/8 x 23/8" 200 x 200 x 60mm

Winter Marvel, French Grey and Midnight Sky

#### 60MM SLABS PEDESTRIAN ONLY



21 x 35  $21 \times 35 \times 2^{3}/8$ " 540 x 890 x 60mm



18 x 36  $17\frac{3}{4} \times 35\frac{1}{2} \times 2\frac{3}{8}$ " 450 x 900 x 60mm


#### **NEW 50MM SLABS** PEDESTRIAN ONLY



12 x 24  $11\% \times 23\% \times 2$ " 300 x 600 x 50mm



24 x 24  $23 \frac{5}{8} \times 23 \frac{5}{8} \times 2$ " 600 x 600 x 50mm



#### **ENDURACOLOR**






## Umbriano<sup>®</sup> 80mm

#### Exclusive to **UNILOCK**











SUMMER WHEAT

WINTER MARVEL

**GRENADA WHITE** 

FRENCH GREY



MIDNIGHT SKY  $7 \times 14$ ",  $4 \times 12$ " and Artline only

<b>3 UNIT RANDOM BUNDLE</b>	DRIVE FRIENDLY

Large Rectangle 14 x 21 x 31/8" 360 x 540 x 80mm

Small Rectangle  $7 \times 14 \times 3\frac{1}{8}$ " 180 x 360 x 80mm Square 14 x 14 x 31/8" 360 x 360 x 80mm **SMALL RECTANGLE** SOLD SEPARATELY

 $7 \times 14 \times 3\frac{1}{8}$ " 180 x 360 x 80mm

4 x 12 PERMEABLE DRIVE FRIENDLY




4 x 12 31/8 x 111/8 x 31/8" 100 x 300 x 80mm

See page 125 for additional finishes.

ARTLINE BUNDLE DRIVE FRIENDLY

7 Unit Random Bundle

See page 108 for details.



#### **ENDURACOLOR**






# Umbriano<sup>®</sup> 70 & 100mm



Exclusive to **UNILOCK** 









 $17^{3}\!/_{\!4}\,x\,351\!/_{\!2}\,x\,37\!/_{\!8}"$ 

450 x 900 x 100mm



SUMMER WHEAT

WINTER MARVEL

 $35\frac{1}{2} \times 35\frac{1}{2} \times 3\frac{3}{8}$ "

900 x 900 x 100mm

GRENADA WHITE

FRENCH GREY

MIDNIGHT SKY

70MM PEDESTR	RIAN ONLY ———		
NEW	<b>24 x 24</b> 23 <sup>5</sup> % x 23 <sup>5</sup> % x 2 <sup>3</sup> /4" 600 x 600 x 70mm	8 x 24 7% x 23 % x 2¾" 200 x 600 x 70mm	<b>HEX</b> DRIVE FRIENDLY
	12 x 24 11 % x 23 5% x 23/4" 300 x 600 x 70mm	8 x 16 7 % x 15 <sup>3</sup> / <sub>4</sub> x 2 <sup>3</sup> / <sub>4</sub> " 200 x 400 x 70mm	8 x 8 7% x 7% x 23/4" 200 x 200 x 70mm
100MM PEDEST	RIAN ONLY ———		
	36 x 36		18 x 36







#### Pool & Wall Coping

Urban Coping See page 197



#### Walls

U-Cara® Smooth See page 183



Steps

U-Cara See page 183

PHOTOS Indiana Buff







## Urban™











INDIANA BUFF

**STERLING** 

LINEN BUFF Slabs only

LINEN GREY Slabs only

#### 3 UNIT RANDOM BUNDLE PEDESTRIAN ONLY



Large Rectangle 15 x 22½ x 23/8" 380 x 570 x 60mm

Small Rectangle Square  $7\frac{1}{2} \times 15 \times 2\frac{3}{8}$ " 15 x 15 x 23/8" 380 x 380 x 60mm 190 x 380 x 60mm

Indiana Buff and Sterling only

#### **SMALL RECTANGLE**

SOLD SEPARATELY

 $7\frac{1}{2} \times 15 \times 2\frac{3}{8}$ " 190 x 380 x 60mm

Indiana Buff and Sterling only

#### SLABS PEDESTRIAN ONLY



Indiana Buff and Sterling only

18 x 36 17<sup>3</sup>/<sub>4</sub> x35<sup>1</sup>/<sub>2</sub> x 2<sup>3</sup>/<sub>8</sub>"

450 x 900 x 60mm

18 x 36 17<sup>3</sup>/<sub>4</sub> x35<sup>1</sup>/<sub>2</sub> x 4" 450 x 900 x 100mm



18 x 24 17<sup>3</sup>/<sub>4</sub> x 23<sup>5</sup>/<sub>8</sub> x 2<sup>3</sup>/<sub>8</sub>" 450 x 600 x 60mm

Ask us about our base stabilization systems for driveway installation with 100mm.

#### INDIVIDUAL UNIT PEDESTRIAN ONLY



 $9 \times 9 \times 2^{3/8}$ " 228 x 228 x 60mm

Dark Charcoal only







Pool & Wall Coping

Pisa<sup>™</sup> Smooth See page 199



Walls

Pisa Smooth See page 176



Steps

SienaStone<sup>™</sup> Smooth See page 200


TOP Safari
BOTTOM Cliffside Grey

## Windermere™ Flagstone











SAFARI

DUSK


GRANITE BLEND

CLIFFSIDE GREY

3 UNIT RANDOM BUNDLE DRIVE FRIENDLY

Large Rectangle 14 x 21 x 2<sup>3</sup>/<sub>4</sub>" 360 x 540 x 70mm

Small Rectangle 7 x 14 x 2<sup>3</sup>/<sub>4</sub>" 180 x 360 x 70mm Square 14 x 14 x 2<sup>3</sup>/<sub>4</sub>" 360 x 360 x 70mm







Pool & Wall Coping

Pisa<sup>™</sup> Smooth See page 199



Walls

Pisa Smooth See page 176



Steps

SienaStone<sup>™</sup> Smooth See page 200

**TOP** Granite Blend

**BOTTOM** Cliffside Grey with Charcoal accent

## Windermere<sup>™</sup> Smooth










SAFARI

DUSK

CLIFFSIDE GREY





**GRANITE BLEND** 

CHARCOAL Small Rectangle only

#### 3 UNIT RANDOM BUNDLE DRIVE FRIENDLY

Large Rectangle 14 x 21 x 2<sup>3</sup>/<sub>4</sub>" 360 x 540 x 70mm

Small Rectangle 7 x 14 x 2<sup>3</sup>/<sub>4</sub>" 180 x 360 x 70mm Square 14 x 14 x 2<sup>3</sup>/<sub>4</sub>" 360 x 360 x 70mm

**SMALL RECTANGLE** DRIVE FRIENDLY

7 x 14 x 2<sup>3</sup>/<sub>4</sub>" 180 x 360 x 70mm Charcoal only

### Porcelain Tile

Suitable for pool decks, wood decks, patios, entrances and concrete overlays.

12 x 24 PEDESTRIAN ONLY



12 x 24 x <sup>3</sup>/<sub>4</sub>" 300 x 600 x 20mm

LANESBORO BLUESTONE

24 x 24 PEDESTRIAN ONLY



LANESBORO BLUESTONE



NOMINEE SAND



REKINDLE WHITE



NOMINEE TAUPE

24 x 24 PEDESTRIAN ONLY




DIGNITARY LUMINARY WHITE

24 x 24 x 7/8" 600 x 600 x 22mm

32 x 32 PEDESTRIAN ONLY



ASSEMBLE PROXY



ASSEMBLE MAGISTRATE

32 x 32 x %" 795 x 795 x 22mm

24 x 24 x <sup>3</sup>/<sub>4</sub>"

600 x 600 x 20mm



20 x 40 PEDESTRIAN ONLY



20 x 40 x 1/8" 495 x 995 x 22mm

DELEGATE LIGHT GREY



#### 16 x 48 PEDESTRIAN ONLY



AMBASSADOR VOYAGER BLACK



AMBASSADOR JET SETTER DUSK



COMMISSARY DEPUTY GREY



COMMISSARY BUREAU BROWN


16 x 48 x 7/8" 400 x 1200 x 22mm





# Retaining Walls & Vertical Features

Unlimited creative possibilities exist for retaining soil or building vertical features like grill islands and fire pits.







#### Paver

Brussels Block® See page 118



#### Pool & Wall Coping

Brussels Fullnose<sup>™</sup> See page 118



#### Pool & Wall Coping

Universal See page 201



Steps

SienaStone<sup>™</sup> Smooth See page 200

**TOP** Limestone with Beacon Hill™ Smooth (Granite Fusion) paver

**BOTTOM** Sierra with Bristol Valley\* (Steel Mountain) and Copthorne\* (Basalt) accent pavers

## Brussels Dimensional Stone











LIMESTONE

SANDSTONE

SIERRA

**▲ NEW** 

CHARCOAL



**STANDARD** 11 % x 7 % x 3 %" 300 x 200 x 100mm



**U-GRIP**<sup>™</sup> **BASE UNIT** 19 x 14 x 21/4" 482 x 355 x 55mm

Available in Natural only

#### **SUNSET FIRE PIT KITS**





Available in round and square. See page 190 for additional information.

Round not available in Charcoal.







**Paver**Metro<sup>™</sup>

Metro<sup>™</sup> See page 136



Pool & Wall Coping

Universal See page 201



Steps

SienaStone<sup>™</sup> Smooth See page 200

TOP Granite with Holland Premier" (Dark Charcoal) banding and Treo\* Smooth (Granite Fusion) pavers with Holland Premier (Dark Charcoal) accent

RIGHT Graphite with Granite accent and Natural Stone (Black River) coping

## Lineo<sup>®</sup> Dimensional Stone











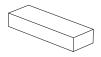
SAFARI

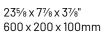
DUSK

GRANITE

GRAPHITE

#### **4 UNIT RANDOM BUNDLE**







19<sup>3</sup>/<sub>4</sub> x 7½ x 3½" 500 x 200 x 100mm



15<sup>3</sup>/<sub>4</sub> x 7//<sub>8</sub> x 3//<sub>8</sub>" 400 x 200 x 100mm



11% x 7% x 3%" 300 x 200 x 100mm

#### **PILLAR / CORNER**



#### **NEW** 11% x 7% x 3%" 300 x 200 x 100mm

#### **LINEO FIRE PIT**



#### **■ NEW**

Fire pit insert sold separately. See page 190 for more details.



**U-GRIP**<sup>™</sup> **BASE UNIT** 19 x 14 x 21/4" 482 x 355 x 55mm

Available in Natural only







#### Paver

Windermere<sup>™</sup> Smooth See page 166



Pool & Wall Coping

Pisa<sup>™</sup> Smooth See page 199



Steps

SienaStone<sup>™</sup> Smooth See page 200

TOP Granite Blend XL unit with Beacon Hill™ Smooth (Granite Fusion) with Natural Stone (Black River) pillar cap

**BOTTOM** Granite Blend with Universal Coping (Charcoal)

## Pisa Smooth









CHARCOAL

DUSK

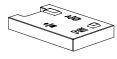
SAFARI



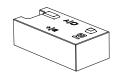


GRANITE BLEND

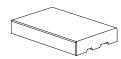
CLIFFSIDE GREY



## **STANDARD/CORNER** 21<sup>3</sup>/<sub>4</sub> x 10<sup>7</sup>/<sub>8</sub> x 3<sup>3</sup>/<sub>8</sub>" 550 x 275 x 85mm



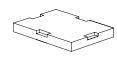
**XL UNIT/CORNER** 21<sup>3</sup>/<sub>4</sub> x 10<sup>7</sup>/<sub>8</sub> x 6<sup>3</sup>/<sub>4</sub>" 550 x 275 x 170mm



**COPING**21<sup>3</sup>/<sub>4</sub> x 13<sup>7</sup>/<sub>8</sub> x 3<sup>3</sup>/<sub>8</sub>"
550 x 350 x 85mm



PILLAR 21<sup>3</sup>/<sub>4</sub> x 10<sup>7</sup>/<sub>8</sub> x 3<sup>3</sup>/<sub>8</sub>" 550 x 275 x 85mm



**U-GRIP**<sup>™</sup> **BASE UNIT** 19 x 14 x 21⁄4" 482 x 355 x 55mm

## Pisa™



#### **PRODUCT PAIRINGS**



Paver Hollandstone™ See page 131



Pool & Wall Coping

Pisa™ See page 199



Steps

SienaStone™ See page 200





NATURAL GRANITE SIERRA

#### **INDIVIDUAL UNITS**



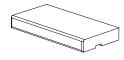
**STANDARD** 12 x 8 x 6" 300 x 200 x 150mm



**TAPERED** 12 x 8 x 6" 300 x 200 x 150mm



**CORNER** 12 x 8 x 6" 300 x 200 x 150mm



**24" COPING** 24 x 12 x 3" 600 x 300 x 75mm



**U-GRIP**<sup>™</sup> **BASE UNIT** 19 x 14 x 21⁄4" 482 x 355 x 55mm

Available in Natural only

## Quarry Smooth





#### PRODUCT PAIRINGS



**Paver**Windermere<sup>™</sup> Smooth



Pool & Wall Coping

Universal™ See page 201

See page 166



Steps

SienaStone™ Smooth See page 200



NATURAL GREY

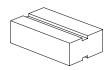


CHARCOAL



SANDSTONE

#### **3 UNIT RANDOM BUNDLE**



15" Unit 15 (12) x 9 x 4½" 380 x 230 x 114mm



12" Unit 12 (9) x 9 x 4½" 305 x 230 x 114mm



9" Unit 9(6) x 9 x 4½" 230 x 230 x 114mm



**STANDARD/ CORNER**12 x 9 x 4½"
307 x 230 x 114mm



**COPING** 12 (9) x 12 x 3" 305 x 305 x 75mm



U-GRIP™
BASE UNIT
19 x 14 x 21/4"
482 x 355 x 55mm
Available in Natural only







**TOP** Coastal Slate with Richcliff\* (Dawn Mist) pavers

 $\textbf{LEFT} \quad \text{Coastal Slate with Copthorne}^{\circ} (\text{Basalt}) \text{ accent and Ledgestone}^{^{\bowtie}} (\text{Grey}) \text{ coping}$ 

**RIGHT** Coastal Slate with Natural Stone (Black River) coping

## Rivercrest Wall



#### Exclusive to **UNILOCK**









reddo

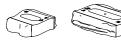
2013

Rivercrest received the "red dot" award for high design quality and innovation.

#### COASTAL SLATE

BUFF

#### **4 UNIT RANDOM BUNDLE**



Standard Unit 1 8 x 9-10 x 21/4" 200 x 230-250 x 57mm Standard Unit 2 12 x 9-10 x 2½" 300 x 230-250 x 57mm



Standard Unit 3 12 x 9-10 x 21/4" 300 x 230-250 x 57mm Standard Unit 4 17 x 9-10 x 21/4" 425 x 230-250 x 57mm

#### **PILLAR UNIT**

#### **COMING SOON**



20 x 20 x 4½" 500 x 500 x 114mm Center opening 9 x 9"

#### 4 UNIT JUMPER BUNDLE COMING SOON





Jumper Unit 1 8 x 9-10 x 4½" 200 x 230-250 x 114mm Jumper Unit 2 12 x 9-10 x 4½" 300 x 230-250 x 114mm



Jumper Unit 3 12 x 9-10 x 4½" 300 x 230-250 x 114mm Jumper Unit 4 17 x 9-10 x 4½" 425 x 230-250 x 114mm

# THE PERSON NAMED IN COLUMN TO PERSON NAMED I

Completed Unit Shown Pillar cap Sold Separately

#### **2 UNIT CORNER BUNDLE**



Long Corner Unit 17½ x 9-10 x 2½" 450 x 230-250 x 57mm



Short Corner Unit 14½ x 9-10 x 2¼" 375 x 230-250 x 57mm

#### JUMPER CORNER UNIT



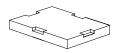
**COMING SOON** 

12 x 9-10 x 4½" 450 x 230-250 x 114mm

#### RIVERCREST FIRE PIT KIT COMING SOON



Fire pit kit insert sold separately. See page 190 for more details.



U-GRIP<sup>™</sup>
BASE UNIT
19 x 14 x 2½"
482 x 355 x 55mm
Available in Natural only



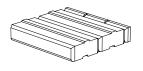
## SienaStone<sup>\*\*</sup>



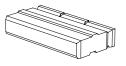


NATURAL

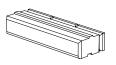
#### **INDIVIDUAL UNITS**



**STANDARD 925** 37½ x 47¼ x 7¼" 925 x 1200 x 185mm



**STANDARD 500** 20 x 471/4 x 71/4" 500 x 1200 x 185mm



**STANDARD 333** 13 x 47 1/4 x 7 1/4" 333 x 1200 x 185 mm

#### **CORNER UNITS**

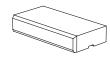


**CORNER 45°**(LEFT & RIGHT)
20 x 431/3 x 71/4"
500 x 1100 x 185mm



**CORNER 90°** (LEFT & RIGHT) 20 x 431/3 x 71/4" 500 x 1100 x 185mm

#### COPING



20 x 47½ x 7½" 500 x 1200 x 185mm

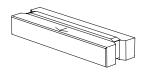


## SienaStone Smooth

375 x 1200 x 180mm



#### **INDIVIDUAL UNITS**



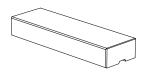


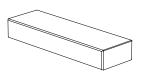
**CORNER 375** 14<sup>3</sup>/<sub>4</sub> x 38<sup>3</sup>/<sub>8</sub> x 7" 375 x 975 x 180mm



GRANITE BLEND

#### COPING





**COPING 383** 15 x 471/4 x 7" 383 x 1200 x 180mm

**CLOSED-END COPING 383**15 x 47½ x 7"
383 x 1200 x 180mm



SAFARI

182




## U-Cara® Multi-Face Wall System

#### **ENDURACOLOR** FASCIA PANELS



#### **SMOOTH**







UMBRIANO"





OPAL BLEND


**LINEN GREY** 

SUMMER WHEAT

FOSSIL

FOSSIL











**GRANITE FUSION** 

LINEN BUFF

**GRANITE FUSION** 

**GRANITE FUSION** 







**GRENADA WHITE** 



FOSSIL

DARK CHARCOAL

WINTER MARVEL









INDIANA BUFF

**STERLING** 

INDIANA BUFF



MIDNIGHT SKY



INDIANA BUFF

OPAL BLEND

**SUBWAY** 



**STERLING** 





SERIES 3"






DARK CHARCOAL



**BLACK GRANITE** 







 $\textbf{TOP} \qquad \text{Granite Fusion Smooth with Dark Charcoal accent and Arcana}^{\text{m}} \, \text{pavers}$ 

 $\textbf{LEFT} \quad \text{Indiana Buff Subway with Urban}^{\text{\tiny{TM}}} \, \text{slabs}$ 

RIGHT Dark Charcoal Smooth

## U-Cara<sup>\*</sup> Multi-Face Wall System



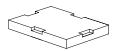




**BASE UNIT** 



**BACKER BLOCKS** 



U-GRIP™ BASE UNIT 19 x 14 x 21/4" 482 x 355 x 55mm Available in Natural only



SureTrack Standard 7½ x 5% x 5%" 190 x 150 x 150mm

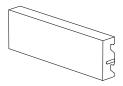


SureTrack Large Backer Corner/Pillar 115% x 7½ x 5¾" 294 x 190 x 150mm



SureTrack Corner Insert L = 2" 50mm



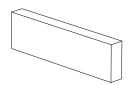


**6" Standard Fascia** 18<sup>3</sup>/<sub>8</sub> x 2<sup>3</sup>/<sub>8</sub> x 5<sup>7</sup>/<sub>8</sub>" 466 x 60 x 150mm



3" Series Panel  $9 \times 2^{3} \% \times 2^{7} \%$ "  $231 \times 60 \times 71 \text{mm}$ 

#### 2 UNIT CORNER BUNDLE



Closed-End Fascia Panel  $20\% \times 2\% \times 5\%$ "  $530 \times 60 \times 150$ mm



Standard Fascia Half Panel  $9\frac{1}{4} \times 2^{3}\frac{1}{8} \times 5\frac{1}{8}$ "  $233 \times 60 \times 150$ mm

#### 4

#### **FASCIA PANEL STYLES**















**SMOOTH** 

PITCHED

UMBRIANO®

3" SERIES™

SUBWAY

LAVANO

NEOLINE



#### BEACON HILL™



SEE PAGE 201

NATURAL STONE



SEE PAGE 203

#### **UMBRIANO**



SEE PAGE 198

#### UNIVERSAL COPING




SEE PAGE 201

URBAN



SEE PAGE 197







**TOP** Winter Marvel with Umbriano (French Grey) pavers and Umbriano coping

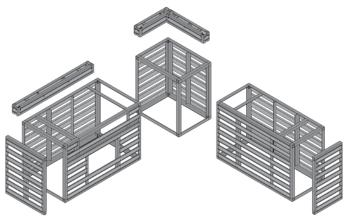
 $\textbf{LEFT} \quad \text{Indiana Buff Smooth with Umbriano}^{\circ} \, \text{coping and Urban}^{^{\bowtie}} \, \text{pavers}$ 

**RIGHT** Granite Fusion Pitched with Umbriano French Grey and Copthorne° (Basalt) accents with Ledgestone coping and Pillar Cap

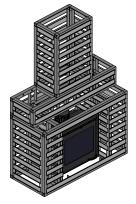
## U-Cara<sup>\*</sup> Modular System

Our U-Cara Modular System offers a variety of aluminium frames that can be mixed and matched to construct vertical features like grill islands, fire features and pillars.













Speak to your contractor to select a design and a U-Cara fascia panel finish to suit your project.

## U-Cara Wall Mount System

The U-Cara Wall Mount System allows you to put the finishing touches on your project by cladding existing structures with U-Cara fascia panels.







Ideal for garden sheds, wing walls, exposed foundation, existing steps or concrete and wood substrates.


## Fire pits and Fire Features

Imagine flames crackling on a cool night, curling up under the stars with friends and family, and sipping a warm cup of hot chocolate. Soak up that sense of bliss from your backyard with a Unilock fire pit!









#### **HEAT DAMAGE PREVENTION**

To ensure a long-lasting fire feature, direct exposure to extreme heat from an open flame should be avoided. Always construct fire features with a protective heat barrier such as a metal insert, refractory blocks or approved firebrick to prevent potential heat damage.

**NOTE:** Large fires and extreme heat are detrimental to concrete.

#### SUNSET FIRE PIT KIT See page 172 for colors.



#### **FIRE PIT INSERT**

Fire pit insert included and fits securely into the fire pit.

Round and Square shapes available.

**LINEO FIRE PIT** See page 174 for colors.



#### **FIRE PIT INSERT**

Fire pit insert fits securely into the fire pit. **Sold separately.** 

## Outdoor Kitchens

There's nothing more fun than cooking alfresco. An outdoor kitchen is an entire, defined space dedicated to preparing meals among family and friends, but with a much livelier backdrop!





Learn about things to consider when designing your outdoor kitchen.








#### **Design Considerations**

Think about how you'll use the space, the outdoor appliances you need, the best location for a kitchen in your yard, and how it will weather in the elements over time.






From a practical side, an outdoor kitchen is an extension of your home's living and entertaining space, allowing you to make the most of your backyard.

## Water Features & Pillars

From fountains and ponds, to waterfalls and custom water features, these soothing additions are a popular way to enhance your landscape design.









Elevate your outdoor space to new heights by incorporating pillars into your design. With varying heights and functions, pillars create a sense of permanence and strength while also adding visual flair. Take it a step further by incorporating landscape lighting into your pillars to set the mood at night.

## Creative Ideas


The versatility of Unilock products provides a playground for your imagination. From mixing patterns and colors to create a custom sports court, to utilizing Unilock wall systems to beautify a utilitarian window well, the possibilities are endless!



This small storage area becomes a thing of beauty, paved with Unilock Beacon Hill™ Smooth and Universal Coping treads.









## Steps, Treads, Coping & Caps


From classic, fullnose shapes to pitched-face edges, our steps, treads and coping offer a wide variety of choices for the finishing touch on your project.

## Urban™ Coping













STERLING



DARK CHARCOAL

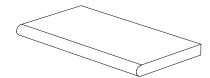






LINEN GREY





**FULLNOSE** 35½ x 19 x 2<sup>3</sup>/<sub>8</sub>" 900 x 485 x 60mm



**CHAMFERED** 35½ x 19 x 2<sup>3</sup>/<sub>8</sub>" 900 x 485 x 60mm



**FULLNOSE** 24 x 14 x 2<sup>3</sup>/<sub>8</sub>" 600 x 360 x 60mm

**NEW SIZE** 



**CHAMFERED** 24 x 14 x 2<sup>3</sup>/<sub>8</sub>" 600 x 360 x 60mm


**NEW SIZE** 

## Umbriano Coping

#### **ENDURACOLOR**

Exclusive to **UNILOCK** 







SUMMER WHEAT



GRENADA WHITE



WINTER MARVEL

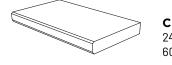


FRENCH GREY



MIDNIGHT SKY







## Pisa™ Smooth Coping







SAFARI



CLIFFSIDE GREY



**GRANITE BLEND** 







CHARCOAL



COPING

213/4 x 137/8 x 33/8" 550 x 350 x 85mm

## Pisa Coping



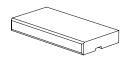
GRANITE



NATURAL



SIERRA



24" COPING  $23\frac{5}{8} \times 11\frac{7}{8} \times 3$ " 600 x 300 x 75mm





## SienaStone™ Smooth Step









DUSK





**CLIFFSIDE GREY** 

CHARCOAL

**GRANITE BLEND** 

**NOTE**: 2 Edge details available on the same unit (Chamfer and Rounded) Contact a Unilock representative for more information.





**72" STEP**  $70\frac{3}{4} \times 20 \times 7$ " 1800 x 500 x 180mm Not available in Cliffside Grey



**48" STEP** 471/4 x 20x 7" 1200 x 500 x 180mm

## SienaStone Step

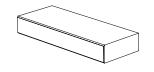




GRANITE

NATURAL










## Beacon Hill™ Coping






OPAL BLEND



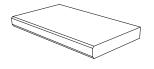
**GRANITE FUSION** 



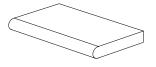


**FOSSIL** OAT BEIGE





**CHAMFERED** 24 x 14 x 23/8" 600 x 360 x 60mm



**FULLNOSE** 24 x 14 x 23/8" 600 x 360 x 60mm



## Universal Coping

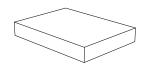








DARK CHARCOAL




COPING/STEP 19 x 14 x 2<sup>3</sup>/<sub>4</sub>" 482 x 355 x 70mm





## Ledgestone™ Coping & Pillar Cap

SPECIAL ORDER PRODUCT



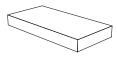






BUFF

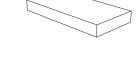
GREY

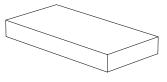


**ROCKFACE COPING**24 x 12 x 2<sup>3</sup>/<sub>4</sub>"
610 x 305 x 70mm



**FULLNOSE COPING**24 x 12 x 2<sup>3</sup>/<sub>8</sub>"
610 x 305 x 70mm





ROCKFACE CLOSED-END COPING

24 x 12 x 2<sup>3</sup>/<sub>4</sub>" 610 x 305 x 70mm

48" ROCKFACE STEP

48 x 24 x 6" 1220 x 610 x 150mm

While quantities last

## Natural Stone Coping, Steps & Pillar Caps









CASCADE

**▲ NEW** 

**BLACK RIVER** 

GREYFIELD

STONE CLIFF GREY

#### **COPING**

Fullnose, Rockface and Straight Edge



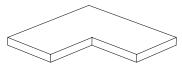
**48 x 12** 47½ x 11% x 2" 1200 x 300 x 50



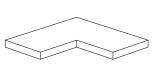
**48 x 14** 47½ x 14 x 2″ 1200 x 355 x 50

#### **NEW CORNER COPING**

Fullnose and Straight Edge



28 x 14 28 x 14 x 2" 710 x 355 x 50



24 x 12 235/8 x 117/8 x 2" 600 x 300 x 50

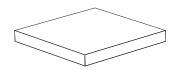
**NEW INSERT COPING** 

Sawn Edge

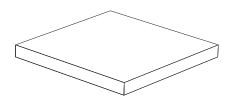


#### **PILLAR CAPS**

Rockface and Straight Edge



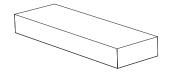
24" PILLAR CAP 235% x 235% x 25%" 600 x 600 x 64mm



28" PILLAR CAP 28 x 28 x 25%" 710 x 710 x 64mm

#### **STEP**

Rockface and Straight Edge



**48 x 16** 471/4 x 15<sup>3</sup>/4 x 57/8" 1200 x 400 x 150

#### **EDGE DETAILS**










Fullnose

Rockface

Straight Edge







Our natural stone coping pairs beautifully with Unilock pavers and slabs. See below for a list of popular combinations.

		NATU	RAL STONE CO	DLORS	
		Black River	Cascade	Greyfield	Stone Cliff Grey
	Arctic Grey	•		•	
	Basalt		•	•	•
	Burgundy Red	•			•
ORS	Burnt Clay				•
0 T C	Corvara	•			
R C	Dark Charcoal		•	•	•
Ш	Dawn Mist	•	•		
PAV	Fossil		•		•
C K	French Grey		•	•	
0	Granite Fusion	•	•	•	•
UNIL	Grenada White	•	•	•	
RY I	Light Granite	•	•		
TAF	Midnight Sky	•			
Z U	Modena			•	•
П	Oat Beige	•	•		•
IPL	Opal Blend	•			
C 0 M	Sable Blend	•			•
0	Sterling				•
	Summer Wheat	•			
	Vivanto	•		•	
	Winter Marvel	•		•	



# Learn & Plan

Nothing ventured, nothing gained! Transform your hardscape ideas into bold, thrilling reality with the right help, knowledge and preparation. Unilock has the experts, the plans and the tools you need to succeed!



# **Finding** the right Contractor

Even the best materials can be spoiled by subpar installation and craftsmanship, which is why choosing the right contractor for the job is the most crucial decision for your project. Remember that the cheapest quote is rarely the best option, so make sure to ask the right questions.



### Guaranteed to do the job right.



Unilock Authorized Contractors have met our exacting standards for installation methods and business practices. Connect with us online, by phone or at one of our locations and we'll be happy to connect you with a contractor in your area who is guaranteed to do the job right. We stand behind our contractors with a 2-year workmanship guarantee.



Register online at Unilock.com and we'll match you with a Unilock Authorized Contractor in your area.



## **Contractor Checklist**

1	Check Credentials	How long has the contractor been installing pavers and walls? Has the contractor installed projects in the past with the features you're considering?
2	Review Portfolio	Look at their past work. Great contractors will have a number of their projects to show off. Do they offer any type of design services and what is the cost for this? Is the contractor's style and design something you would like for your project?
3	Assess Workmanship	Ask to see a project or two that the contractor completed more than two years ago to see how their work has held up. Look for nice neat cuts and edge restraints that are still in place. Do they warranty their work? Have they had any warranty claims in the past?
4	Learn about the Crew	Some contractors will hire other companies to perform parts of the work, like lighting and irrigation. Be sure to ask how these sub-contractors will be vetted and managed.
5	Jobsite Preparation	What are the contractor's base preparation methods? What materials are used and why? Is there a standard procedure for base preparation or will the contractor assess your site's unique needs?
6	Schedule and Timeline	How far in advance are projects being booked and how long might your project take? What are the contractor's payment terms? Do they require a deposit upfront to secure the timing of the project?
7	Read the Fine Print	Does the contractor have the proper licensing for their work? Does the contractor have liability insurance and are employees covered by Workers Compensation? Will permits be required for the job and if so, who is responsible to secure them?
8	Listen to your Gut	Do you like and trust this contractor? Can you communicate easily? Will the person you are meeting now be on-site throughout the project, or will there be a different daily contact? Double check your gut impression by reaching out to references.



Scan here for our Unilock Project Planning Guide.

## Unilock Resources

Your all-in-one resource hub to help kick-start your hardscape project, the Unilock way!

### Unilock.com

Throughout your project journey we know you'll have lots of questions, and our website has answers. From the hundreds of topics covered in our Knowledge Center, to design advice and inspiration, we're here to help far beyond your selection of Unilock products.



Knowledge Center



Design Advice



Project Planning Guide



Unilock Authorized Contractors







Frequently Asked Questions



Do-It-Yourself Guides



Project Maintenance



Transferable Lifetime Guarantee





## UNILOCK Outdoor Idea Center

See

An expansive display of Unilock products in a life-size outdoor setting

## **Talk**

To our knowledgeable staff and we'll help you create a plan to achieve the outdoor space you're dreaming about.

### **Take**

**FREE samples** of Unilock paver and wall products home with you.

Come visit us in Georgetown Ontario



Scan here for more information and a 3D virtual tour!

Please feel free to walk around and browse our Outdoor Idea Center at any time. Call 1-800-UNILOCK or visit Unilock.com for more details and staff hours.









**3D Rendering** Created with Uvision® 3D Design Software



Finished Project

While there are many contractors and designers who still prefer to draw by hand, more and more plans today are being created digitally and in 3D.

If you're having trouble imagining what your project will look like when it's complete, a 3D design can really help.

Speak to your contractor about how 3D design can help you visualize the possibilities for your project!

Connect with us online or by phone to find a qualified contractor who can prepare a 3D design for your project!

# **Build**Basics



#### 1 EXCAVATION

All outdoor projects should begin with the removal of grass and topsoil. The depth will be determined by two things:

- 1. Soil Type Sandier soil requires less excavation than clay-based soil.
- **2. Use** Patios and walkways, which take lighter loads should require less excavation than driveways and retaining walls, which require deeper excavation.

Depth of excavation can be reduced significantly if a layer of DriveGrid is placed at the bottom of the excavation before gravel gets placed. Loose subsoil should always be compacted prior to installing DriveGrid and gravel.

A proper base ensures that your pavers and walls won't shift during freeze thaw cycles.

#### **2 GRAVEL BASE**

A gravel base is placed into the excavated area. Ideally, this gravel base will need to be:

- > Strong enough to support the weight of anything placed on the surface.
- > **Free draining** to allow water to escape the base and enter the subsoil. A perforated drain pipe in the gravel base may be necessary for retaining walls in order to direct water away from the wall's base.
- > **Extended** at least 6" (150mm) beyond the finished paver surface's edges.
- > **Compacted** in several layers, using the proper equipment.

#### **3 BEDDING LAYER**

On top of the firm gravel base, a 1" (25mm) layer of sand or tiny stone chips is spread out and smoothed. This layer enables the levelling or sloping of paver or wall units for drainage and smoothness.

Some contractors may recommend a poured concrete surface over a standard bedding layer, which is acceptable if the concrete is carefully poured and rests on a solid, well-drained base.

Note: Once concrete is poured, the height of paver or wall units can no longer be adjusted.



#### **4 RESTRAINT SYSTEM**

To prevent pavers from shifting, a concrete edge will be constructed or an edge restraint fixed with long metal spikes. For walls, adhesive can be used to secure rows of blocks together. Larger retaining walls may require geogrid every few layers to secure the wall into the soil that is being retained.

#### **5 JOINT MATERIAL**

There are three types of joint material to choose from:

**Basic Jointing Sand** – Years ago, this was the only joint material available. As it wears away, issues with weeds could arise. If you decide to choose basic sand, we advise using a joint stabilizing sealant and be ready to top up the sand as necessary.

**Polymeric Sand** – This special sand is blended with a binding ingredient to help it stay in place longer. Check with your local Unilock Dealer for the best jointing sand/compound for your project.

**Resin Sand** - Resin sands are the strongest jointing sand available, and have been proven to have the longest lifespan of any jointing sand. Different resin sands are available for various uses.

#### 6 SEALING

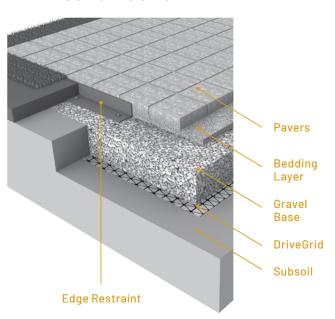
Unilock pavers will be durable with or without a sealer. Some homeowners may choose to apply a sealer to enhance paver color, while others choose to appreciate the color of the pavers as they are. If you decide to seal, be prepared to re-seal your pavers every 3-5 years.

#### **Factory-Sealed Products**

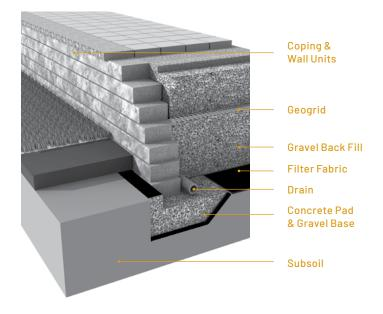
Elegance® pavers and Unilock® pavers manufactured with EasyClean® have been pre-sealed at the factory.

To clean and brighten the surface at any time, a gentle power washing of the surface is recommended. If you wish to re-seal, wait a minimum of three years before applying sealant. Use only solvent-based sealants on factory-sealed products.

#### PAVER CONSTRUCTION



#### WALL CONSTRUCTION





## Our Quality Commitment



Unilock was the first concrete paver manufacturer in North America to offer a Lifetime Guarantee, and since then we have continued to stand behind it to ensure customers are completely satisfied with our products. With almost 2 billion stones in the ground, that's quite the commitment!

Our products are better and stronger than other brands. In fact, our internal standards of manufacturing in the USA and Canada far exceed industry standards set by ASTM (American Society for Testing and Materials) and CSA (Canadian Standards Association) and other European organizations.

#### LIFETIME GUARANTEE - RESIDENTIAL

Our Transferable Lifetime Guarantee warranties the structural integrity of Unilock concrete paving stones and retaining wall units when used in residential applications. It covers any structural failure or deterioration of the concrete unit resulting from normal use or from the reasonable application of sodium chloride (common rock salt used for de-icing). StoneMark products have the same warranties as Unilock paving stones and retaining walls, but cannot be warrantied against damage resulting from de-icing products.

Any materials installed and maintained to our guidelines, and subject to normal wear, that prove defective, will be replaced without cost. Proof of purchase is required. Customers are encouraged to submit receipts to us as soon as their project is complete, using the Unilock Warranty Registration Form on our website (Unilock.com).

Purchasers need to ensure that the product they purchase is appropriate for their intended application; for example, only certain thicknesses of products are appropriate for driveways. Color matching of the replacement product and/or lost time cannot be guaranteed and labor costs related to installing replacement product is not included. Unilock reserves the right to seek a professional diagnosis and opinion to determine the exact cause of the product failure. If the failure falls within our warranty parameters, Unilock will replace the defective product.

**EXCLUSIONS** - Unfortunately, some things are beyond the control of Unilock, and are therefore not covered by this warranty. These include: naturally occurring efflorescence, hazing from polymeric jointing sand, scratching and chipping resulting from snow removal or construction equipment, damage caused by natural or un-natural disasters, or negligence by anyone other than Unilock. While EasyClean helps to increase a paver's resistance to staining from various substances, it does not make our products stain-proof nor does it resist every kind of stain. The Unilock warranty also does not cover deterioration or damage as a result of poor design or poor installation practices that are contrary to specifications as laid out by ICPI (Interlocking Concrete Pavement Institute) and the NCMA (National Concrete Masonry Association). For more information please visit www.icpi. org and www.ncma.org. Additionally, please refer to the Maintenance, Color and Installation Advisories.

#### MAINTENANCE ADVISORY

#### 1. Cleaning and Sealing

As with anything that is outdoors, Unilock products are subject to harsh weather, dust, acid rain, leaf stains, water stains and general wear from foot or vehicular traffic. Therefore, periodic cleaning using environmentally safe detergents designed for cleaning concrete is recommended to maintain a bright, fresh appearance.

To make subsequent cleaning easier and more effective, a concrete sealer can be applied to new or cleaned products to help prevent the penetration of substances that can cause stains.

There are many types of concrete cleaners and sealers on the market. Always read the instructions carefully before using the product to make sure that it will function as expected. Testing first, in a small unobtrusive area, is always a good idea to ensure the results are acceptable. Consult your local hardscape dealer to find the products best suited for your paver or wall installation.

#### 2. Winter Maintenance

Snow removal by way of metal blades on plows or shovels will scratch and chip the surface of pavers, causing permanent damage. To mitigate this risk, metal snow clearing blades must always have a polyurethane or rubber cutting edge attached when plowing pavers.

De-icing Salts - The use of de-icing products on paver surfaces is important for safety and to help mitigate snow accumulation. Most de-icing products will have some effect on concrete, even



Visit Unilock.com to register for your Transferable Lifetime Guarantee.

if the product label indicates that it is safe on concrete. If you must use a de-icing product, we recommend that you use Sodium Chloride (ordinary rock salt) or Calcium Chloride (for colder climates). Always apply sparingly. The use of de-icing products on StoneMark, wet-cast pavers, slabs or coping may damage the product and therefore is not recommended. Whenever possible use a coarse sand as an anti-slip measure instead of de-icing chemicals.

#### **COLOR ADVISORY**

#### 1. Selection

Due to the inherently variable nature of printed materials and digital monitors, Unilock cannot guarantee that products will match the color of printed or online images. Therefore, when making final product selections, decisions should be made based on actual stones which are readily available from Unilock, Authorized Contractors or Authorized Dealers. Most Unilock products are not comprised of a single color, but rather contain blended colors for a more natural appearance. This means that there will be significant color variance from stone to stone, so purchasers should view multiple units together to get a more accurate impression of the overall color. Note: Unilock Natural Stone variations are outside the control of Unilock. Purchasers of natural stone must be willing to accept this inherent variability.

#### 2. Pre-installation checking

Always check the label to ensure that the Unilock product delivered to your project is the product and color ordered. If there is a discrepancy, or if the product

inside the packaging doesn't appear to be correct, contact your hardscape dealer before installing any pavers or wall units. If the product is installed, it indicates your acceptance of the products as delivered.

#### 3. Blending

If the project requires more than one bundle of product it's always a good idea to draw product from several bundles when installing, as this ensures that any variation between bundles will be seamlessly integrated in the project. When bundles are from different production runs, random selection from multiple bundles is even more important.

#### 4. Efflorescence

Efflorescence is a naturally occurring process that may appear as a white or light grey powder on the surface of concrete, clay or natural stone. It is temporary, and will disappear over time. However, if it is bothersome, an efflorescence cleaner can be used to remove it. There is no way to predict or prevent efflorescence. Because it does not compromise the structural integrity of the product, it is not covered by Unilock product warranties.

#### INSTALLATION ADVISORY

#### 1. Construction Residue

While a certain amount of dirt on pavers and walls is inevitable during the construction phase, installers are strongly encouraged to clean as they go as construction residue can embed in the surface and become difficult to remove. The slurry produced during wet-saw cutting is particularly stubborn to clean if allowed to dry on the surface of pavers. Unilock warranties do not cover

stains caused by a failure to remove construction residue.

#### 2. Polymeric Haze

Surface hazing caused by polymeric jointing sand is not the responsibility of Unilock. Polymeric jointing sand should only be installed by an experienced and knowledgeable contractor. Any sand that is left on the surface prior to activation will result in a haze that is very difficult and time-consuming to remove. Only the highest quality, brand name polymeric sand that is guaranteed by the manufacturer should be used.

#### 3. Compaction Damage

Both smooth and textured paver surfaces can be scratched by compaction equipment used to 'flatten' a new paver installation. Therefore, metal plate compactors must be fitted with a polyethylene mat to protect the paver surface from becoming scratched, or a superior option is to use a rubber-roller compactor instead. Damage to product surfaces caused by failure to follow these instructions is not covered by Unilock product warranties.

#### FIRE PIT WARNING

Unilock warranties do not cover damage that is heat related. Wood-burning fire pits must be lined with a proper metal insert or refractory (fire-rated) brick to protect the concrete components from extreme exposure to heat. Extreme heat on a concrete surface may affect the structural integrity of the concrete and can be dangerous. The floor of the fire pit should always be constructed using refractory brick or a sand bed. For your safety, always use a spark screen over the fire.

## Index

#### PAVERS AND SLABS

Arcana <sup>™</sup>	106
Artline™	108
Beacon Hill™ Flagstone	
Beacon Hill Smooth	112
Beacon Hill Smooth Slabs	114
Bristol Valley®	116
Brussels Block <sup>®</sup>	118
Copthorne®	94 & 120
Courtstone®	96 & 122
Double Holland™	131
Eco-Hex <sup>™</sup> <b>⊘ NEW</b>	123
Eco-Priora <sup>™</sup> Premier <b>⊘</b>	124
Eco-Promenade <sup>™</sup> / EcoTerra <sup>™</sup> @	125
Eco-Promenade / Smooth @	126
Granito™	128
Granito Mix	129
Hollandstone™	131
Holland Premier™	132
II Campo <sup>®</sup>	130
Mattoni™	134
Metro™	136
Natural Stone	87-90
Nordic Cobble <sup>™</sup> <a>®</a>	137
Northshore™	138
Promenade™	140
Revela	142
Porcelain Tile	168
Richcliff®	98 & 144
Series <sup>™</sup>	147
Skyline™	146
Soreno <sup>™</sup> <b>NEW</b>	148
Town Hall®	
Treo® Smooth @	153
Trevia <sup>™</sup> <b>NEW</b>	152
Tribeca Cobble <sup>™</sup> <b>⊘</b>	154
Umbriano <sup>®</sup>	156-160
Urban™	162
Windermere <sup>™</sup> Flagstone	164
Windermere Smooth	

## RETAINING WALLS AND VERTICALS

172	Brussels Dimensional Stone
174	Lineo™ Dimensional Stone
176	Pisa Smooth
177	Pisa <sup>™</sup>
178	Quarry <sup>™</sup> Smooth <b>NEW</b>
102 & 180	Rivercrest® Wall
181	SienaStone™
182	SienaStone Smooth™
183-186	U-Cara°
187	U-Cara Modular System
188	U-Cara Wall Mount System

## STEPS, TREADS, COPING & CAPS

Beacon Hill Coping	201
Ledgestone™	202
Natural Stone	203
Pisa Coping	199
Pisa Smooth Coping	199
Umbriano Coping	198
Universal Coping	201
Urban Coping	197
SienaStone Step	200
SienaStone Smooth Step	200

#### COVER

Beacon Hill Smooth with Copthorne accents and Rivercrest Wall with Natural Stone coping


#### **COLLECTIONS**

Arcana	84-86
Beacon Hill	72-74
Metro	68-70
Umbriano	80-82
Urban	76-78
Windermere	64-66

#### **TOPICS OF INTEREST**

Build Basics	214
Contractor Tips	208
Creative Ideas	194
EnduraColor™	56
Elegance™	91-102
EasyClean™	55
Fire pits & Fire Features	189
Finishes	52
Joint Material	54
Laying Patterns	50
Natural Stone	88 & 204
Outdoor Idea Center	21
Outdoor Kitchens	19
Pavers & Slabs	104
Permeable	60
Pillars	193
Retaining Walls	170
Steps, Treads, Coping & Pillar Caps	196
Sustainability	57
Unilock Resources	209
Unique Touches	54
Uvision	21
Water Features	193

Unilock Ltd. and Hengestone Holdings, Inc. are the owners or authorized users of all trademarks used in this publication unless otherwise specified. Umbriano® are trademarks of Metten Stein + Design GmbH & Co KG used under license by Unilock®. Measurements throughout this portfolio are nominal. Not all products shown are available at all Unilock locations. Log on to Unilock.com for availability. Colors shown in this catalog should be used only as a guide. Colors should always be chosen from actual samples. Contact your local Unilock representative for color availability in your area.





CHICAGO

(630) 892-9191

MILWAUKEE (262) 742-3890

KANSAS

(913) 417-7985

BOSTON

(508) 278-4536

**NEW YORK** 

(845) 278-6700

MID-ATLANTIC

(202) 798-2060

MICHIGAN

(248) 437-7037

ONTARIO

(416) 646-9000

QUÉBEC

(450) 546-2797

CINCINNATI / KY / TN

(513) 202-0219

**OHIO / WESTERN PA** / WNY & CNY

(330) 927-4000

#### UNILOCK.COM 1-800-UNILOCK

